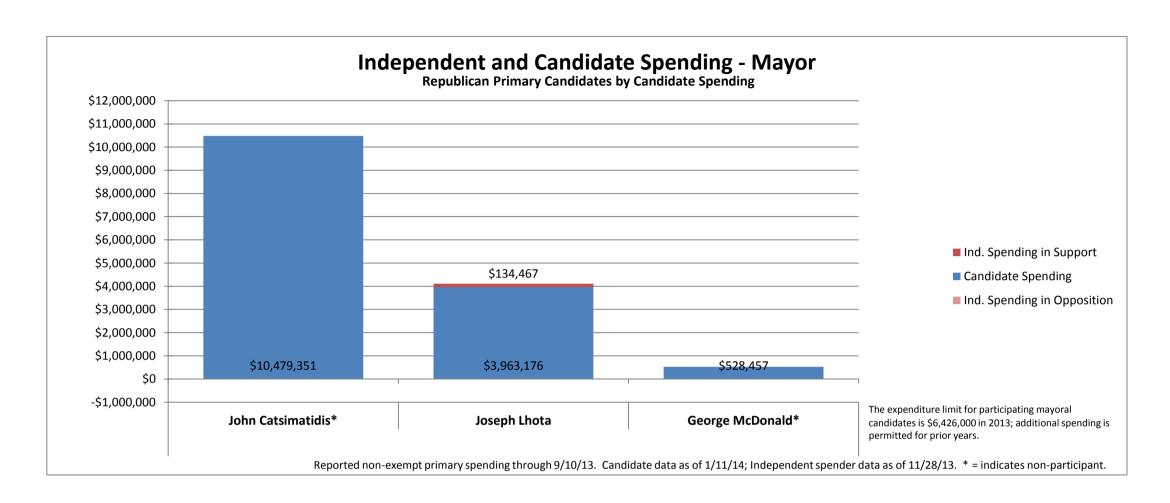
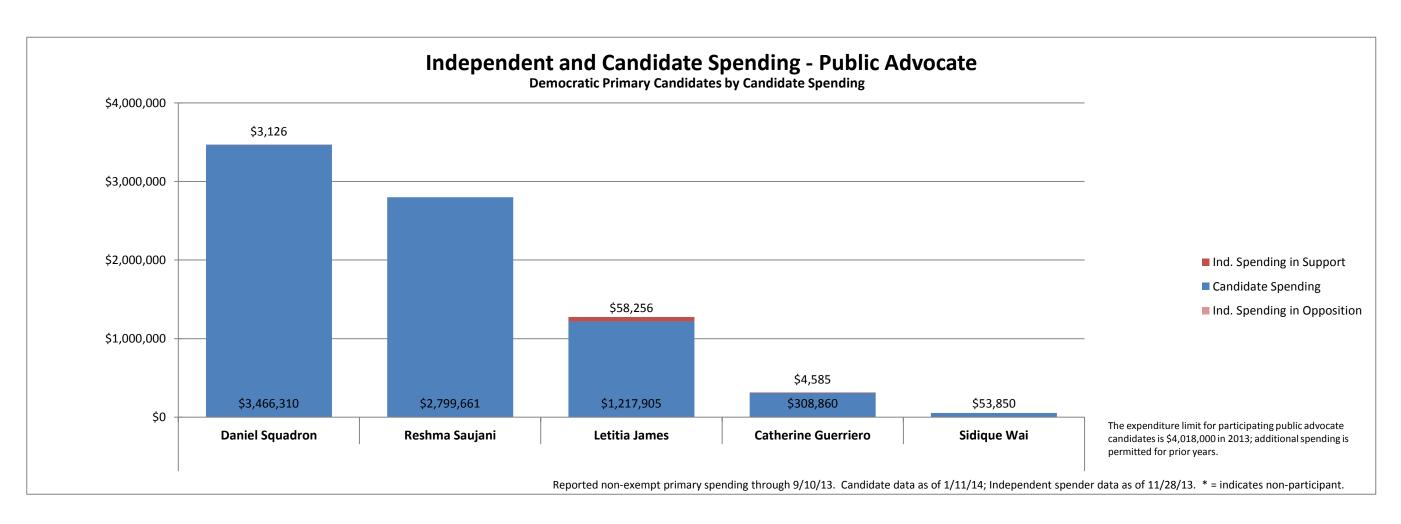


Top 5 Democratic Reported non-exempt primary spendin	•	s by Candidate Sp date data as of 1/11/14;	ending										Indep	oenden	it Spende	rs										
													<u>Empire</u>							<u>Jim</u>	<u>TWU</u>		Coalition			
						<u>Hotel</u>		Correction		<u>People</u>	_		<u>State</u>					<u>United</u>		<u>Owles</u>	<u>Local</u>	<u>Americans</u>	to Ban			<u>Planned</u>
<u>Mayor</u>				United for	<u>W</u>	Vorkers for	<u>Unidos para</u>	Officers'	<u>L</u>	JFA for a	_		<u>32BJ</u>	<u>UFOA</u>			NYS	<u>Uniformed</u>	Fighting	<u>Liberal</u>	<u>100</u>	<u>for</u>	Horse-	<u>Lex</u>	<u>Par</u>	renthood
	Candidate I	Ind. Spending in	Ind. Spending in	<u>the</u>		<u>a Stronger</u>	<u>Communidades</u>	<u>Benevolent</u>	<u>1199</u> St	ate <u>Better</u>	<u>. </u>		<u>SEIU</u>	<u>COPE</u>	Pledge 2 [C37	<u>Nurses</u>	Workers of	for our	<u>Dem</u>	<u>Political</u>	Economic	<u>Drawn</u>	<u>Dems</u> <u>Lo</u>	<u>ocal</u> <u>of</u>	f NYC Pol
	Spending	Support	Opposition	<u>Future</u>	NYCN4S Mi	iddle Class	<u>Trabajadoras</u>	<u>Assn</u>	SEIU Fire P	AC NY	NYCLASS	<u>UEPI</u>	PAC	<u>Fund</u>	<u>Protect</u>	PAC UEMS	<u>OU</u> <u>Assn</u>	NY	<u>Future</u>	<u>Club</u>	<u>Action</u>	<u>Justice</u>	Carriages	2013	<u>372</u>	Comm
Bill de Blasio	\$6,411,109	\$223,129	-\$18,968						204,132						-18,968		14,990					2,132	1,875			
William Thompson Jr.	\$6,325,306	\$3,076,148		2,718,774					201,1	L83	g	91,237			18,968	31,6	45	9,799		1,734	2,808					
Christine Quinn	\$6,176,880	\$831,047	-\$1,001,161		-856,762	410,121	310,000				-123,797		79,834	22,542	-18,968				5,100	-1,634				1,844		1,606
Anthony Weiner	\$5,845,970	\$18,968													18,968											
John Liu	\$2,248,585	\$451,066						241,000		135,800					73	,052								1,	214	
Total Spending	\$27,007,850	\$4,600,358	\$1,020,129	2,718,774	856,762	410,121	310,000	241,000	204,132 201,1	135,800	123,797	91,237	79,834	22,542	75,872 73	,052 31,6	45 14,990	9,799	5,100	3,368	2,808	2,132	1,875	1,844 1,	,214	1,606
% of Candidate Spending		17%	4%	10%	3%	2%	1%	1%	1%	1% 1%	<1%	<1%	<1%	<1%	<1%	<1% <	1% <1%	<1%	<1%	<1%	<1%	<1%	<1%	<1% <	<1%	<1%

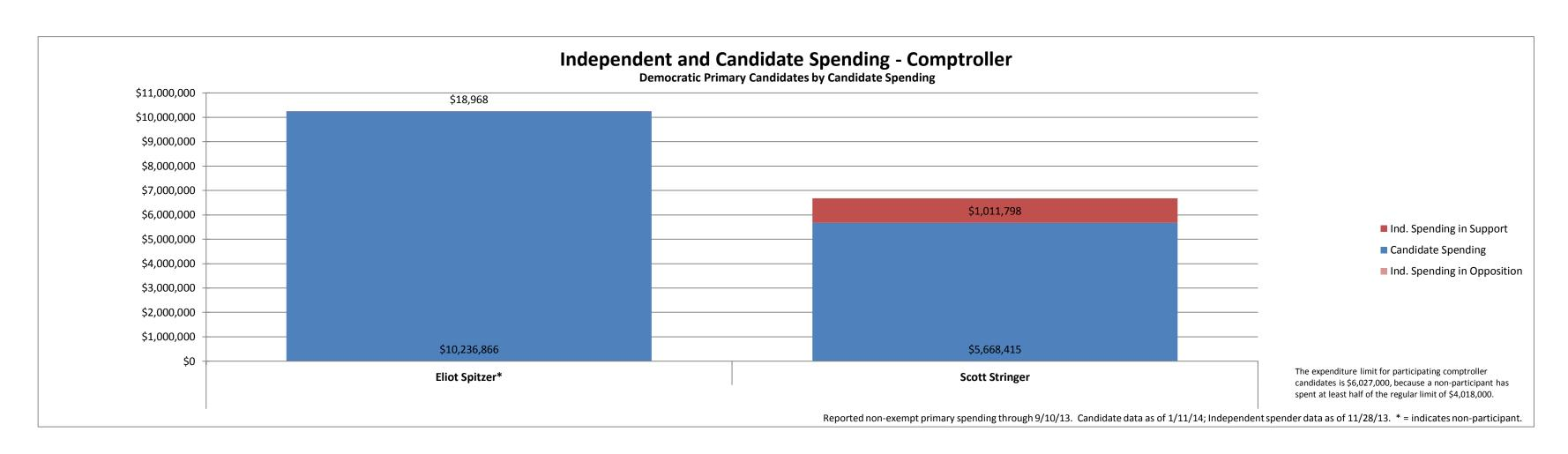


Republican Prin	nary Candidates b		ding		Inde	ependent Spenders
<u>Mayor</u>	Candidate	Ind. Spending in	Ind. Spending in	New Yorkers for	Kings County Conservative Party	
<u>ividyor</u>	Spending	Support		Proven Leadership		
John Catsimatidis*	\$10,479,351					
Joseph Lhota	\$3,963,176	\$134,467		134,151	316	
George McDonald*	\$528,457					
Total Spending	\$14,970,984	\$134,467		134,151	316	
% of Candidate Spending		1%		1%	<1%	

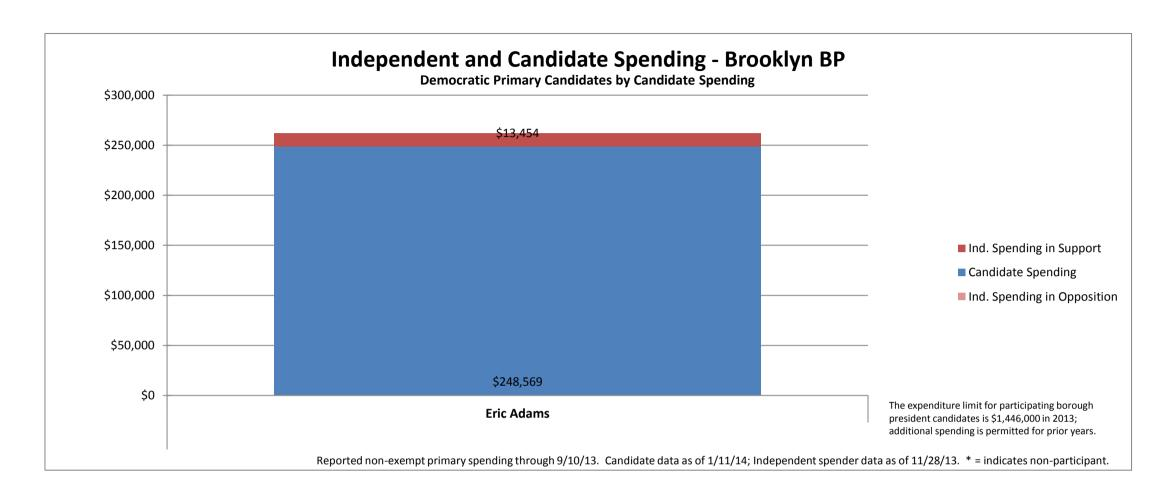




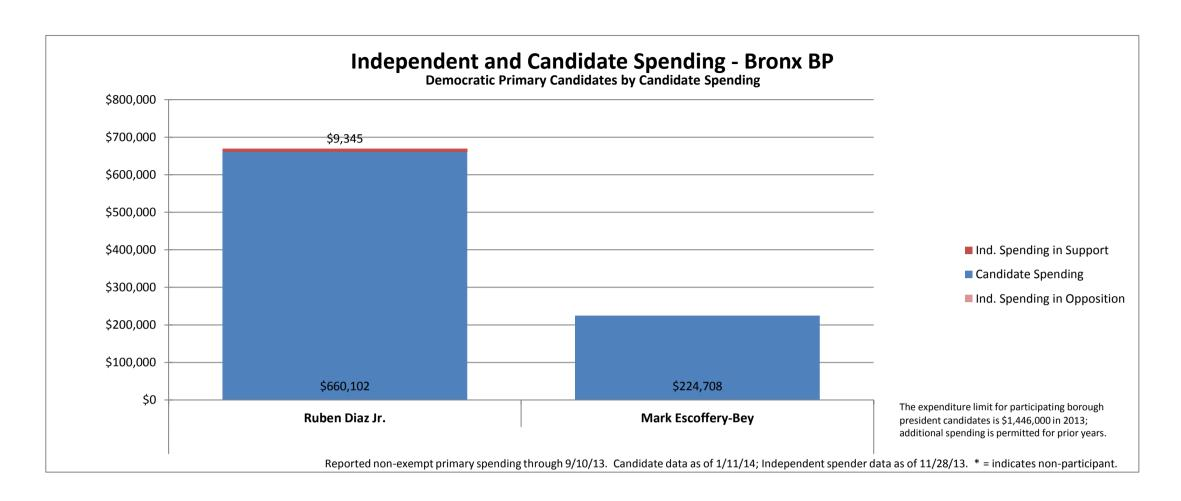
Reported non-exempt primary spending	mary Candidates b	by Candidate Spendidate data as of 1/11/14	ding				Inde	ependent	Spenders				
				Empire State				<u>Small</u>	Jim Owles		<u>Planned</u>	NYS	Hotel Workers
Public Advocate	Candidate	Ind. Spending in	Ind. Spending in	32BJ SEIU			Olanike Alabi	<u>Business</u>	Liberal Dem L	<u>ex Dems</u>	Parenthood of	<u>Nurses</u>	for a Stronger
_	Spending	Support	Opposition	<u>PAC</u>	<u>1199 SEIU</u>	DC37 PAC	<u>2013</u>	Coalition	<u>Club</u>	<u>2013</u>	NYC Pol Comm	<u>Assn</u>	Middle Class
Daniel Squadron	\$3,466,310	\$3,126								\$1,844			\$1,282
Reshma Saujani	\$2,799,661												
<u>Letitia James</u>	\$1,217,905	\$58,256		35,125	\$6,702	\$6,542	\$5,219		\$1,734		\$1,606	\$1,328	
Catherine Guerriero	\$308,860	\$4,585						\$4,585					
Sidique Wai	\$53,850												
Total Spending	\$7,846,586	\$65,967		35,125	6,702	6,542	5,219	4,585	1,734	1,844	1,606	1,328	1,282
% of Candidate Spending		1%		<1%	<1%	<1%	<1%	<1%	<1%	<1%	<1%	<1%	<1%



Reported non-exempt primary spendir	nary Candidates by	Candidate Spendidate data as of 1/11/14;	ding							Inde	pendent	: Spend	ers						
							<u>Empire</u>		Hotel Workers			<u>UFOA</u>	Community		<u>Lex</u>	Jim Owles	<u>Planned</u>		NYS
Comptroller	Candidate	Ind. Spending in	Ind. Spending in	<u>Progress</u>	United for	NYC CLC	State 32BJ	Pledge 2	for a Stronger	<u>1199</u>	DC37	COPE	<u>Free</u>		<u>Dems</u>	<u>Liberal Dem</u>	Parenthood of		Nurses
	Spending	Support	Opposition	NYC :	the Future	PAC Fund	SEIU PAC	<u>Protect</u>	Middle Class	<u>SEIU</u>	<u>PAC</u>	<u>Fund</u>	Democrats	ForwardNYC	<u>2013</u>	<u>Club</u>	NYC Pol Comm	NYCLASS	<u>Assn</u>
Eliot Spitzer*	\$10,236,866	\$18,968						18,968											
Scott Stringer	\$5,668,415	\$1,011,798		632,508	192,333	111,636	37,935		8,782	6,702	6,542	2,643	2,571	2,000	1,844	1,734	1,606	1,634	1,328
Total Spending	\$15,905,281	\$1,030,766		632,508	192,333	111,636	37,935	18,968	8,782	6,702	6,542	2,643	2,571	2,000	1,844	1,734	1,606	1,634	1,328
% of Candidate Spending		6%		4%	1%	1%	<1%	<1%	<1%	<1%	<1%	<1%	<1%	<1%	<1%	<1%	<1%	<1%	<1%

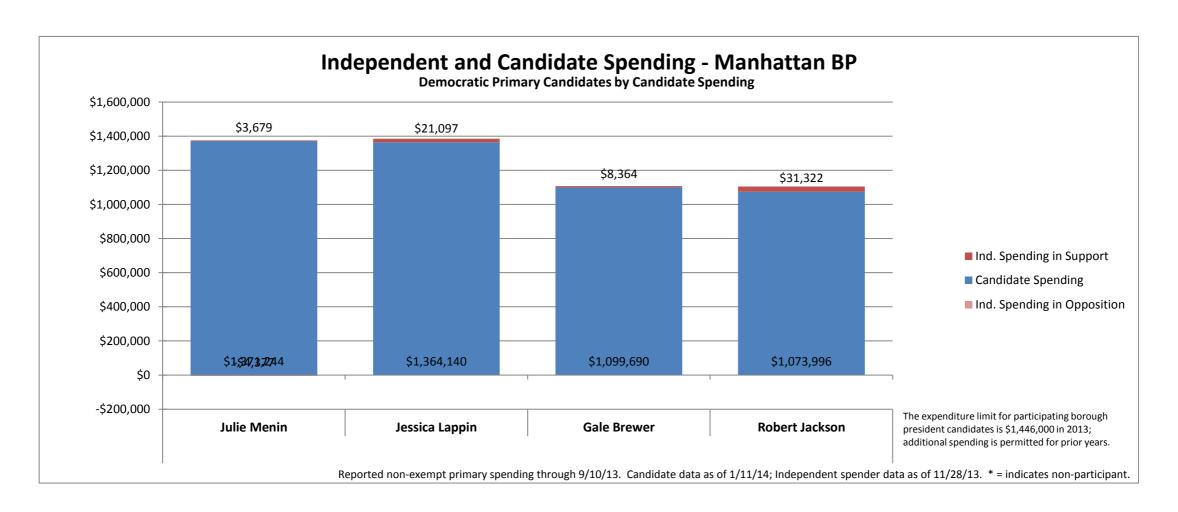


Reported non-exempt primary spend	mary Candidates b	y Candidate Spendidate data as of 1/11/14	ding		Inde	pendent Spenders
Brooklyn BP	Candidate	Ind. Spending in		Empire State 32BJ		
Brooklyh Br	Spending	Support	Opposition	<u>SEIU PAC</u>	Olanike Alabi 2013	
Eric Adams	\$248,569	\$13,454		8,235	5,219	
Total Spending	\$248,569	\$13,454		8,235	5,219	
% of Candidate Spending		5%		3%	2%	



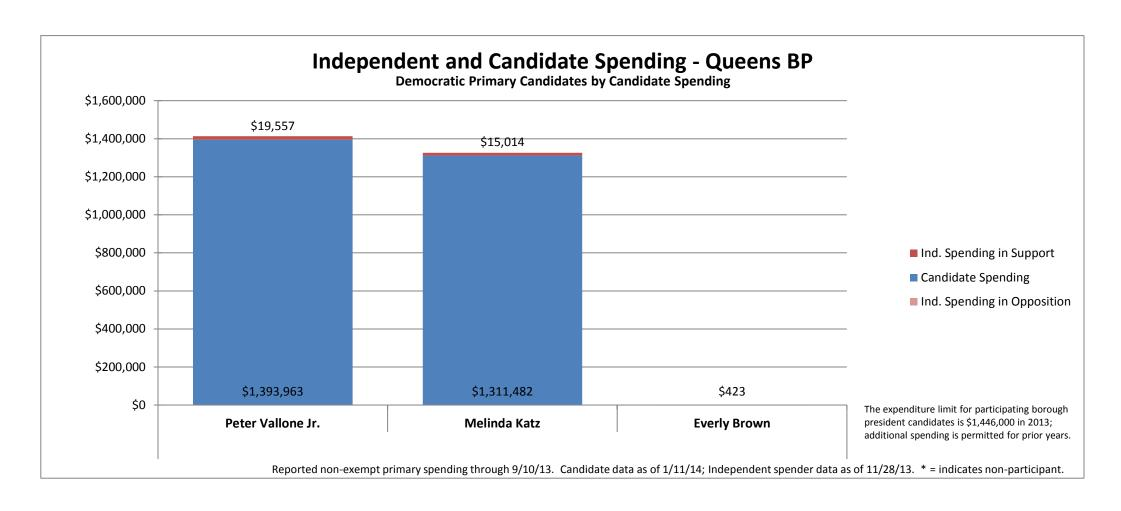
Reported non-exempt primary spendir	mary Candidates b	by Candidate Spen	ding		Independent Spende	rs
Drany DD	Candidate	Ind. Spending in	Ind. Spending in	Empire State 32BJ		
Bronx BP	Spending	Support	Opposition	SEIU PAC	DC37 PAC	
Ruben Diaz Jr.	\$660,102	\$9,345		8,235	1,110	
Mark Escoffery-Bey	\$224,708					
Total Spending	\$884,810	\$9,345		8,235	1,110	
% of Candidate Spending		1%		1%	<1%	





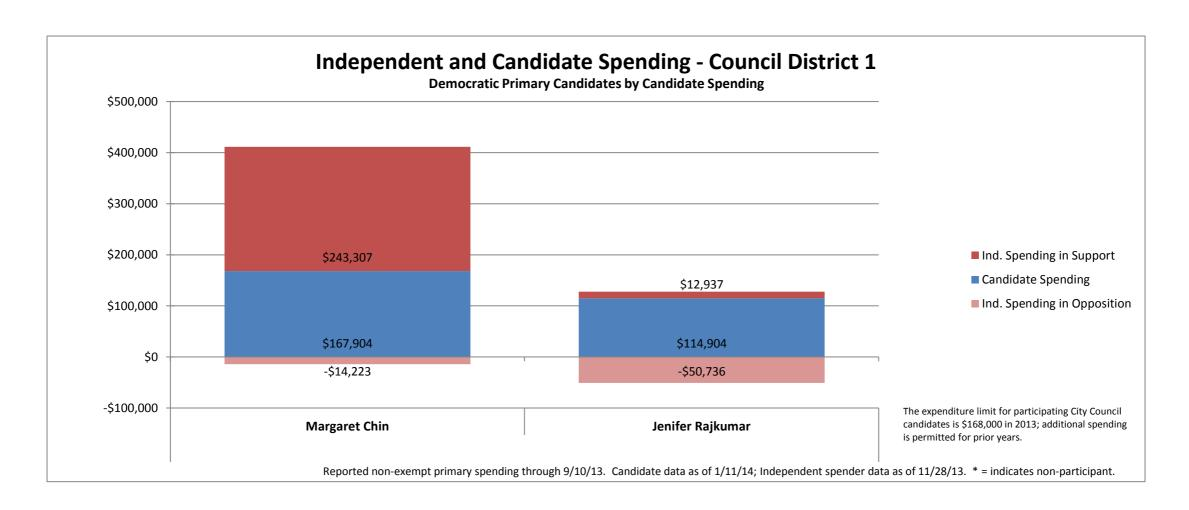
Reported non-exempt primary spending	nary Candidates b	by Candidate Spendidate data as of 1/11/14	ding								
						Restaurant	Lex	<u>Empire</u>	Jim Owles	Community	
Manhattan BP	Candidate	Ind. Spending in	Ind. Spending in	Pledge 2	United for	<u>Action</u>	<u>Dems</u>	State 32BJ	<u>Liberal Dem</u>	<u>Free</u>	
	Spending	Support	Opposition	<u>Protect</u>	the Future	<u>Alliance</u>	<u>2013</u>	SEIU PAC	<u>Club</u>	Democrats [OC37 PAC
Julie Menin	\$1,371,244	\$3,679	-\$4,377	-4,377					3,679		
Jessica Lappin	\$1,364,140	\$21,097		4,377			8,485	8,235			
Gale Brewer	\$1,099,690	\$8,364		4,377						2,571	1,416
Robert Jackson	\$1,073,996	\$31,322		4,377	13,997	12,948					
Total Spending	\$4,909,070	\$64,462	\$4,377	17,508	13,997	12,948	8,485	8,235	3,679	2,571	1,416
% of Candidate Spending		1%	<1%	<1%	<1%	<1%	<1%	<1%	<1%	<1%	<1%





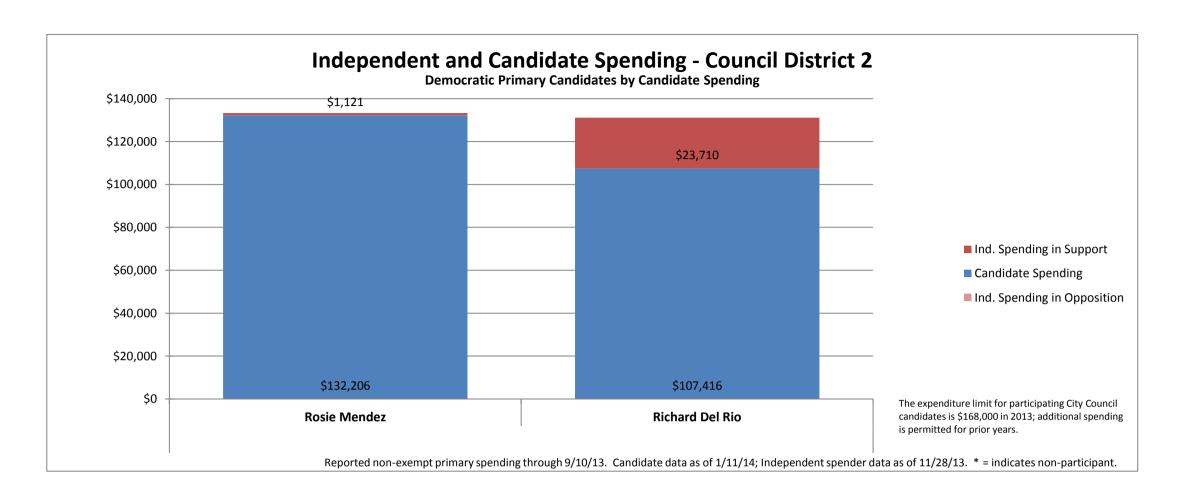
Reported non-exempt primary spendi	mary Candidates b	by Candidate Spen	ding		Independent S	Spenders	
0	Candidate	Ind. Spending in	Ind. Spending in	Catholic Citizens E	Empire State 32BJ SEIU	Planned Parenthood of	
Queens BP	Spending	Support	Opposition	Comm PAC	PAC	NYC Pol Comm	<u>1199 SEIU</u>
Peter Vallone Jr.	\$1,393,963	\$19,557		\$19,557			
Melinda Katz	\$1,311,482	\$15,014			\$8,235	\$5,569	\$1,210
Everly Brown	\$423						
Total Spending	\$2,705,868	\$34,571		19,557	8,235	5,569	1,210
% of Candidate Spending		1%		1%	<1%	<1%	<1%





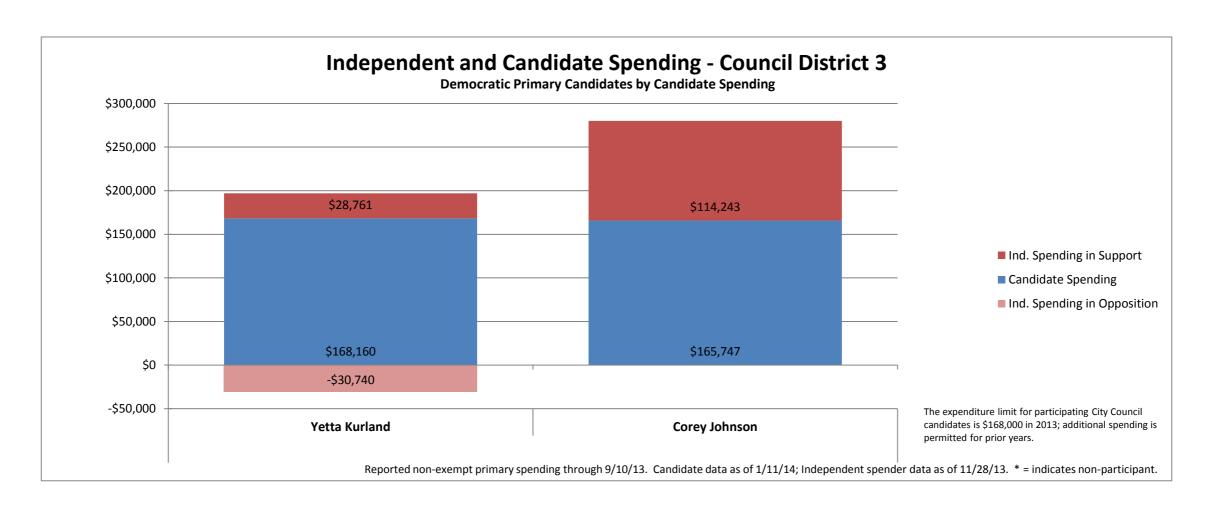
Reported non-exempt primary spending	nary Candidates b	y Candidate Spendidate Spendidate data as of 1/11/14;	ding		Inde	pendent Spende	ers	
					<u>Downtown</u>	Hotel Workers for		
Council District 1	Candidate	Ind. Spending in	Ind. Spending in		<u>Independent</u>	a Stronger Middle	Small Business	Jim Owles Liberal
	Spending	Support	Opposition	Jobs4NY	<u>Democrats</u>	<u>Class</u>	Coalition	<u>Dem Club</u>
Margaret Chin	\$167,904	\$243,307	-\$14,223	230,968	-14,223	9,484	2,855	
<u>Jenifer Rajkumar</u>	\$114,904	\$12,937	-\$50,736	-50,736	11,885			1,052
Total Spending	\$282,808	\$256,244	\$64,959	281,704	26,108	9,484	2,855	1,052
% of Candidate Spending		91%	23%	100%	9%	3%	1%	<1%



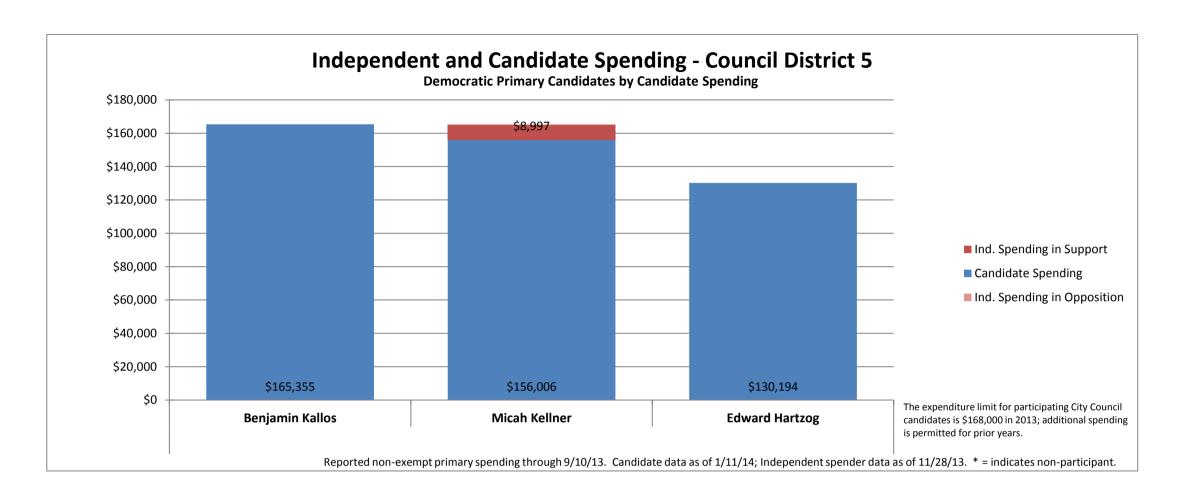


Reported non-exempt primary spendin	nary Candidates b	by Candidate Spendidate data as of 1/11/14	ding		Independer	nt Spenders
Council District 2	Candidate	Ind. Spending in	Ind. Spending in		United for the	
Council District 2	Spending	Support	Opposition	Coalition PAC	<u>Future</u>	
Rosie Mendez	\$132,206	\$1,121			1,121	
Richard Del Rio	\$107,416	\$23,710		23,710		
Total Spending	\$239,622	\$24,831		23,710	1,121	
% of Candidate Spending		10%		10%	<1%	



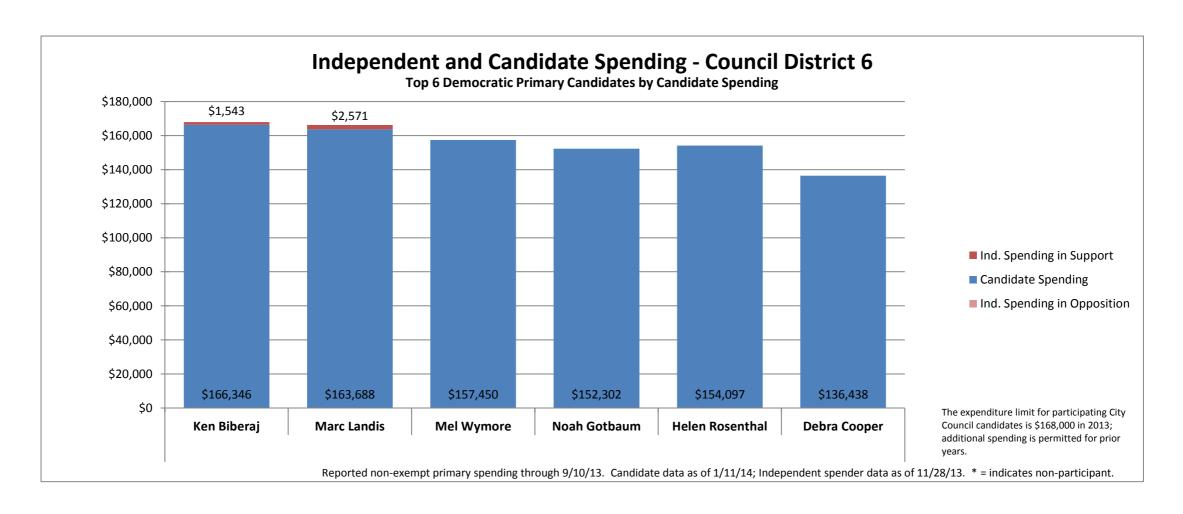


Reported non-exempt primary spend	imary Candidates l	by Candidate Spen	ding		lr	ndepende	ent Spenders		
								NY Progressive	Jim Owles
Council District 3	Candidate	Ind. Spending in	Ind. Spending in	United for the	Fighting for our		Empire State 32BJ	Future Leaders	Liberal Dem
	Spending	Support	Opposition	<u>Future</u>	Future PAC	NYCLASS	SEIU PAC	<u>Fund</u>	<u>Club</u>
Yetta Kurland	\$168,160	\$28,761	-\$30,740		-30,740	28,761			
Corey Johnson	\$165,747	\$114,243		75,387	20,493		9,381	6,356	2,626
Total Spending	\$333,907	\$143,004	\$30,740	75,387	51,233	28,761	9,381	6,356	2,626
% of Candidate Spending		43%	9%	23%	15%	9%	3%	2%	1%



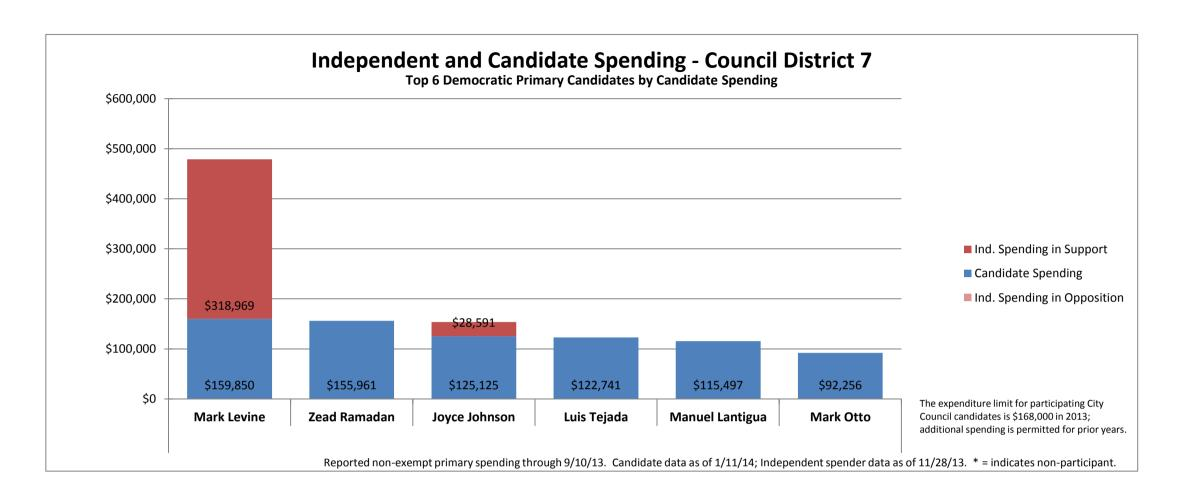
Reported non-exempt primary spendin	nary Candidates b	y Candidate Spendidate Spendidate data as of 1/11/14;	ding		Independent S	penders
Council District 5	Candidate Spending	Ind. Spending in Support	Ind. Spending in Opposition		Jobs4NY	
Benjamin Kallos Micah Kellner Edward Hartzog	\$165,355 \$156,006 \$130,194	\$8,997		7,778	1,219	
Total Spending % of Candidate Spending	\$451,555	\$8,997 2%		7,778 2%	1,219 <1%	





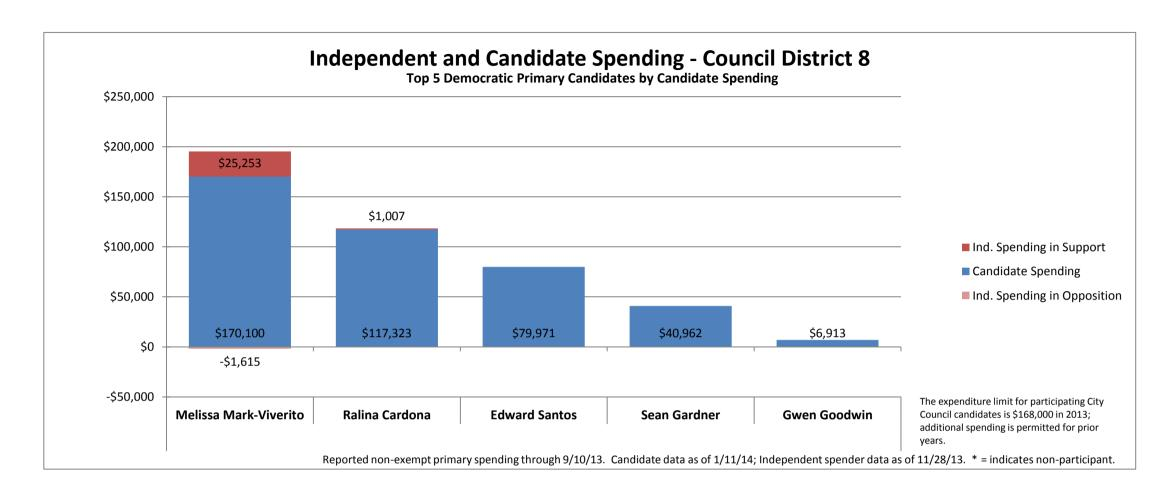
Independent and (Top 6 Democratic Reported non-exempt primary spendi data as	Primary Candidate	es by Candidate Sp didate data as of 1/11/14;	ending	Independent Spenders				
Council District C	Candidate	Ind. Spending in	Ind. Spending in	Community Free	<u>Small Business</u>			
Council District 6	Spending	Support	Opposition	<u>Democrats</u>	<u>Coalition</u>			
Ken Biberaj	\$166,346	\$1,543			1,543			
Marc Landis	\$163,688	\$2,571		2,571				
Mel Wymore	\$157,450							
Noah Gotbaum	\$152,302							
Helen Rosenthal	\$154,097							
Debra Cooper	\$136,438							
Total Spending	\$930,320	\$4,114		2,571	1,543			
% of Candidate Spending		<1%		<1%	<1%			





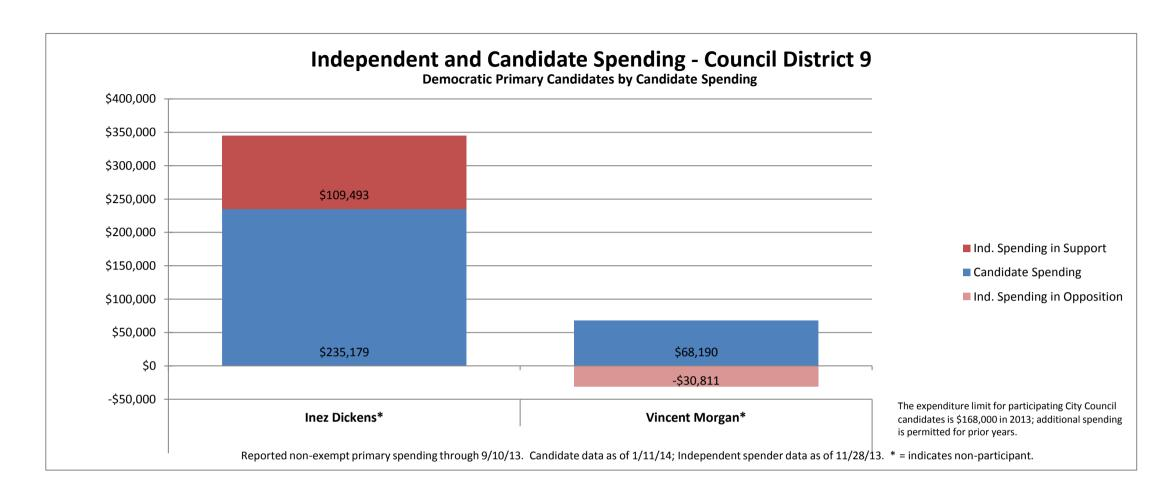
Independent and Ca Top 6 Democratic P Reported non-exempt primary spending data as of	ending		Independent Spenders					
Council District 7	Candidate	Ind. Spending in	Ind. Spending in		Empire State 32BJ		United for the	Small Business
Council District 7	Spending	Support	Opposition	Jobs4NY	SEIU PAC	NYCLASS	<u>Future</u>	<u>Coalition</u>
Mark Levine	\$159,850	\$318,969		294,164	9,351	8,971	6,483	
Zead Ramadan	\$155,961							
Joyce Johnson	\$125,125	\$28,591						28,591
Luis Tejada	\$122,741							
Manuel Lantigua	\$115,497							
Mark Otto	\$92,256							
Total Spending	\$771,431	\$347,560		294,164	9,351	8,971	6,483	28,591
% of Candidate Spending		45%		38%	1%	1%	1%	4%





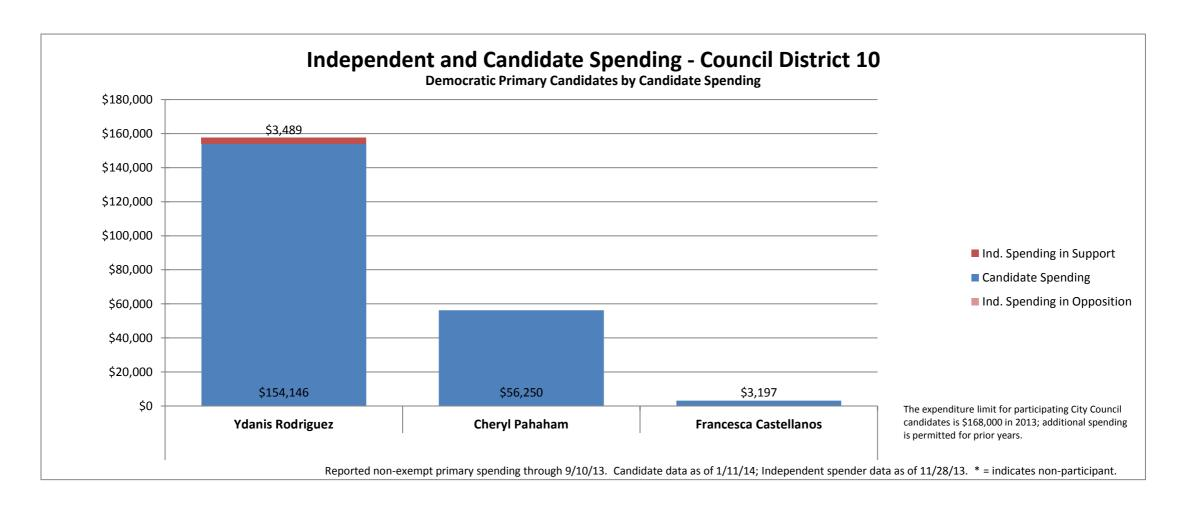
Independent and Ca Top 5 Democratic P Reported non-exempt primary spending data as of	ending	Independent Spenders						
Council District 0	Candidate	Ind. Spending in	Ind. Spending in		Empire State 32BJ		Americans for	
Council District 8	Spending	Support	Opposition	<u>NYCLASS</u>	SEIU PAC	<u>CVH Power</u>	Economic Justice	
Melissa Mark-Viverito	\$170,100	\$25,253	-\$1,615	9,905	8,897	6,451	-1,615	
Ralina Cardona	\$117,323	\$1,007					1,007	
Edward Santos	\$79,971							
Sean Gardner	\$40,962							
Gwen Goodwin	\$6,913							
Total Spending	\$415,269	\$26,260	\$1,615	9,905	8,897	6,451	2,622	
% of Candidate Spending		6%	<1%	2%	2%	2%	1%	





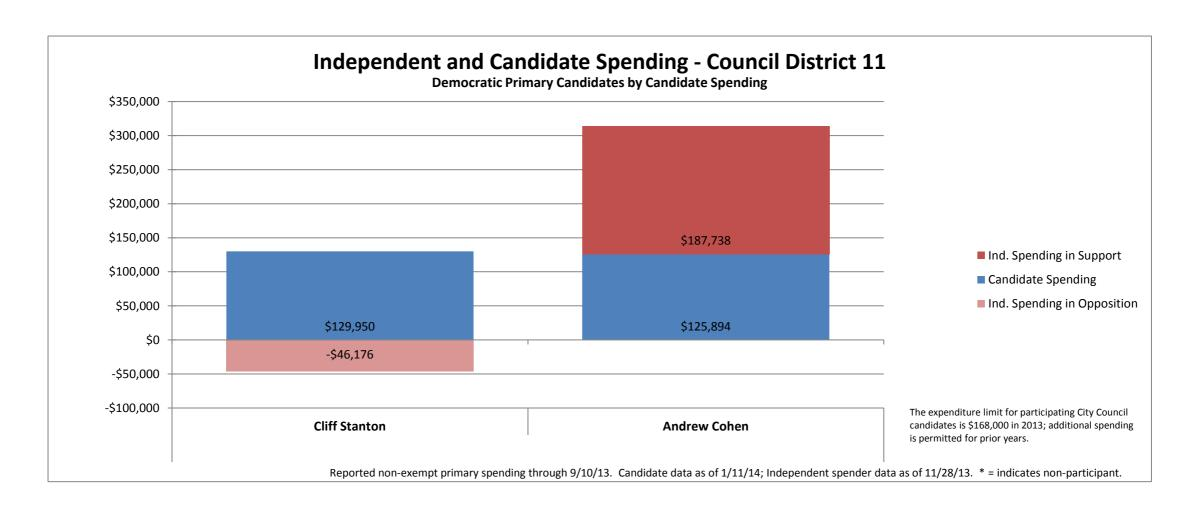
Reported non-exempt primary spendir	y Candidate Spend	ding	Independent Spenders				
Council District 0	Candidate	Ind. Spending in	Ind. Spending in		Small Business	<u>United for the</u>	
Council District 9	Spending	Support	Opposition	Jobs4NY	Coalition	<u>Future</u>	
Inez Dickens*	\$235,179	\$109,493		105,888	2,451	1,154	
Vincent Morgan*	\$68,190		-\$30,811	-30,811			
Total Spending	\$303,369	\$109,493	\$30,811	136,699	2,451	1,154	
% of Candidate Spending		36%	10%	45%	1%	<1%	



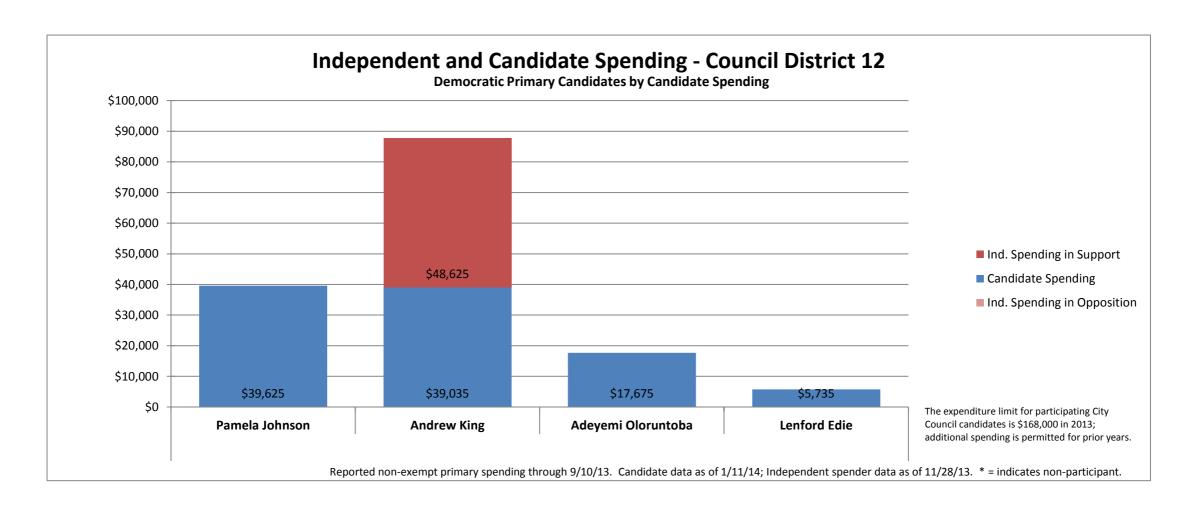


Independent and C Democratic Pri Reported non-exempt primary spend	imary Candidates b	y Candidate Spend	ding	Independent Spenders			
	of 11/28/13. * = indicates		maepenaem spenaei				
Council District 10	Candidate	Ind. Spending in	Ind. Spending in	<u>United for the</u>			
Council District 10	Spending	Support	Opposition	<u>Future</u>			
Ydanis Rodriguez	\$154,146	\$3,489		3,489			
Cheryl Pahaham	\$56,250						
Francesca Castellanos	\$3,197						
Total Spending	\$213,593	\$3,489		3,489			
% of Candidate Spending		2%		2%			



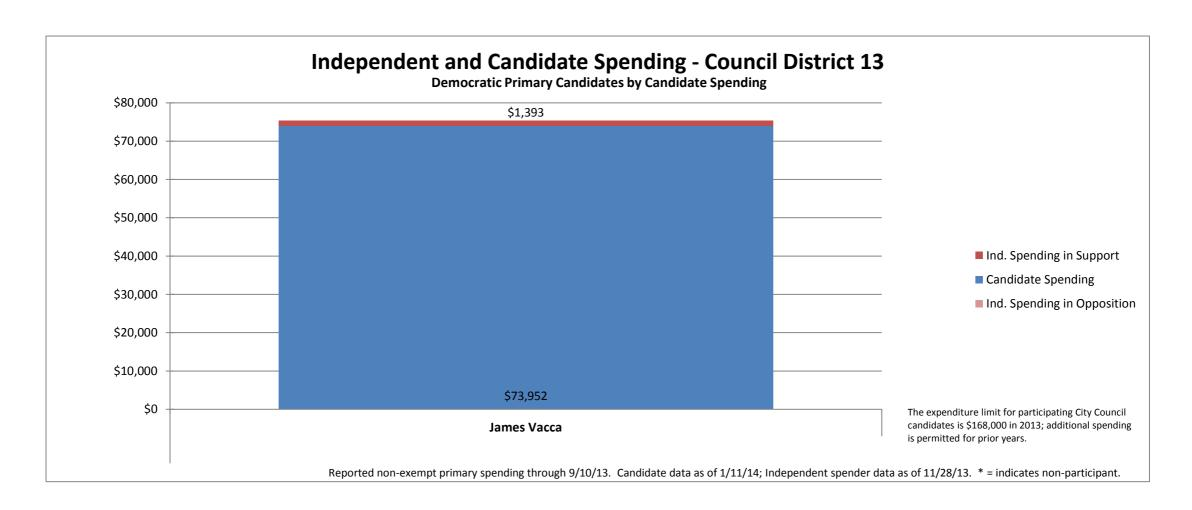


Democratic Pri Reported non-exempt primary spend	Independent and Candidate Spending - Council District 11 Democratic Primary Candidates by Candidate Spending Reported non-exempt primary spending through 9/10/13. Candidate data as of 1/11/14; Independent spender data as of 11/28/13. * = indicates non-participant.				Independent Spenders			
Council District 11	Candidate	Ind. Spending in	Ind. Spending in		Empire State 32BJ	<u>United for the</u>		
Council District 11	Spending	Support	Opposition	Jobs4NY	SEIU PAC	<u>Future</u>		
Cliff Stanton	\$129,950		-\$46,176	-46,176				
Andrew Cohen	\$125,894	\$187,738		175,412	7,440	4,886		
Total Spending	\$255,844	\$187,738	\$46,176	221,588	7,440	4,886		
% of Candidate Spending		73%	18%	87%	3%	2%		

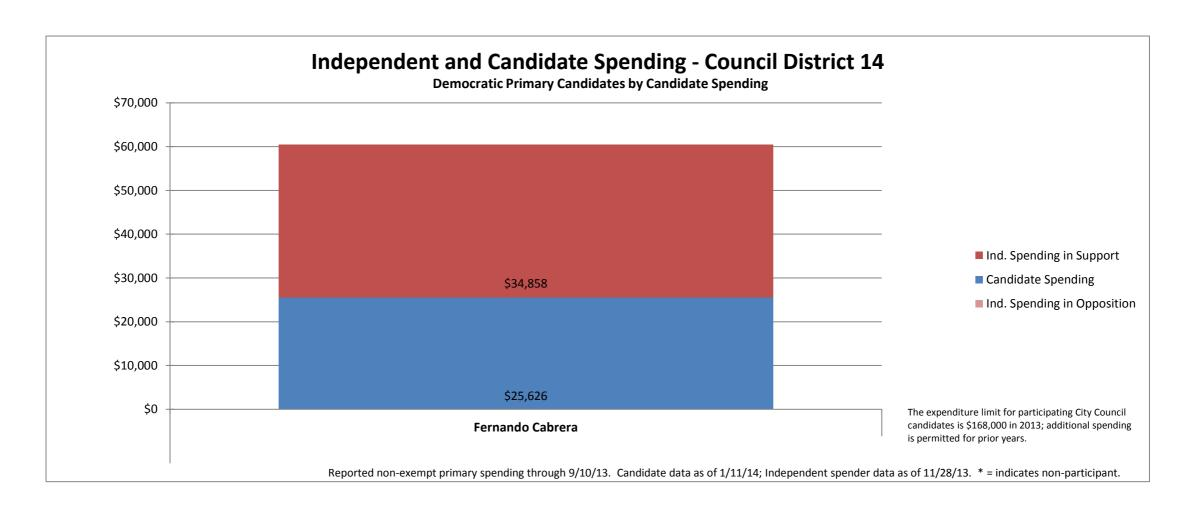


Reported non-exempt primary spend	y Candidate Spend	ding	Independent Spenders			
Council District 12	Candidate	Ind. Spending in	Ind. Spending in		United for the	
Council District 12	Spending	Support	Opposition	Jobs4NY	<u>Future</u>	
Pamela Johnson	\$39,625					
Andrew King	\$39,035	\$48,625		47,082	1,543	
Adeyemi Oloruntoba	\$17,675					
Lenford Edie	\$5,735					
Total Spending	\$102,070	\$48,625		47,082	1,543	
% of Candidate Spending		48%		46%	2%	

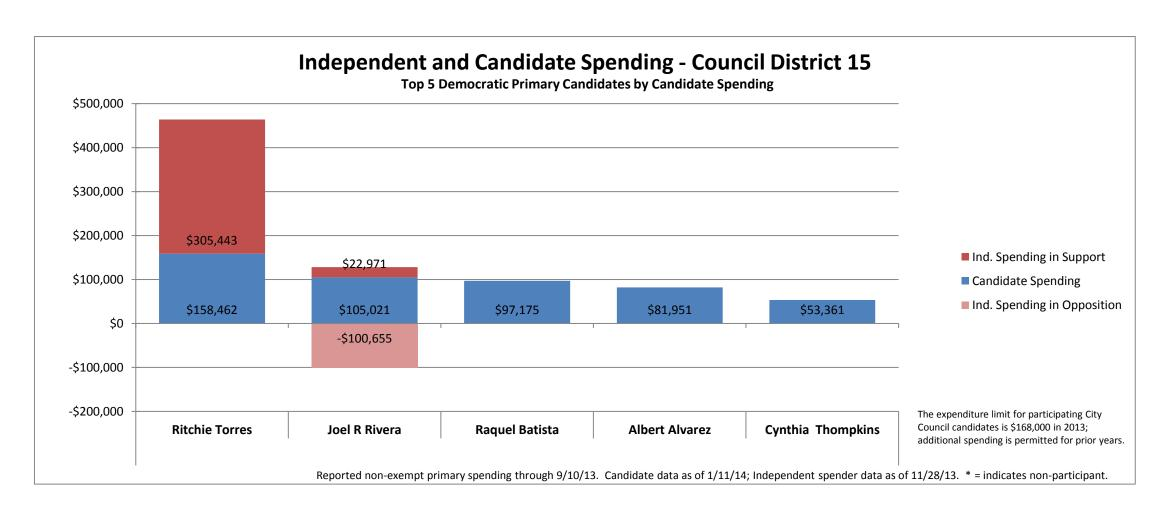




Reported non-exempt primary spend	imary Candidates b	y Candidate Spend didate data as of 1/11/14;	ding	Independent Spenders				
Council District 13	Candidate	Ind. Spending in	Ind. Spending in	United for the				
Council District 15	Spending	Support	Opposition	<u>Future</u>				
James Vacca	\$73,952	\$1,393		1,393				
Total Spending	\$73,952	\$1,393		1,393				
% of Candidate Spending		2%		2%				

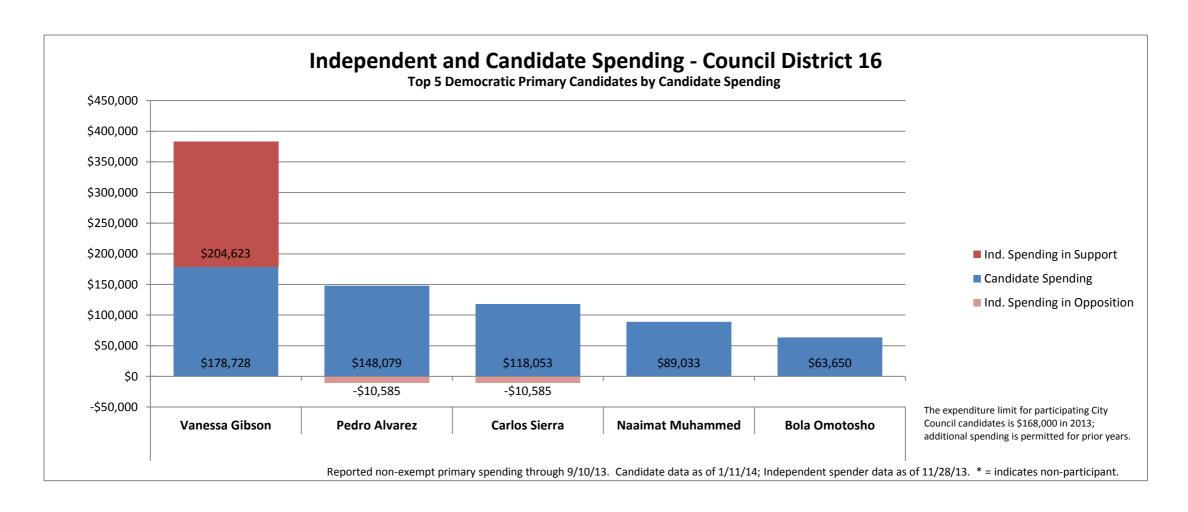


Reported non-exempt primary spend	imary Candidates b	y Candidate Spendidate data as of 1/11/14;	ding		Independent Spenders
Council District 14	Candidate	Ind. Spending in	Ind. Spending in		
Council District 14	Spending	Support	Opposition	<u>Jobs4NY</u>	
Fernando Cabrera	\$25,626	\$34,858		34,858	
Total Spending	\$25,626	\$34,858		34,858	
% of Candidate Spending		136%		136%	



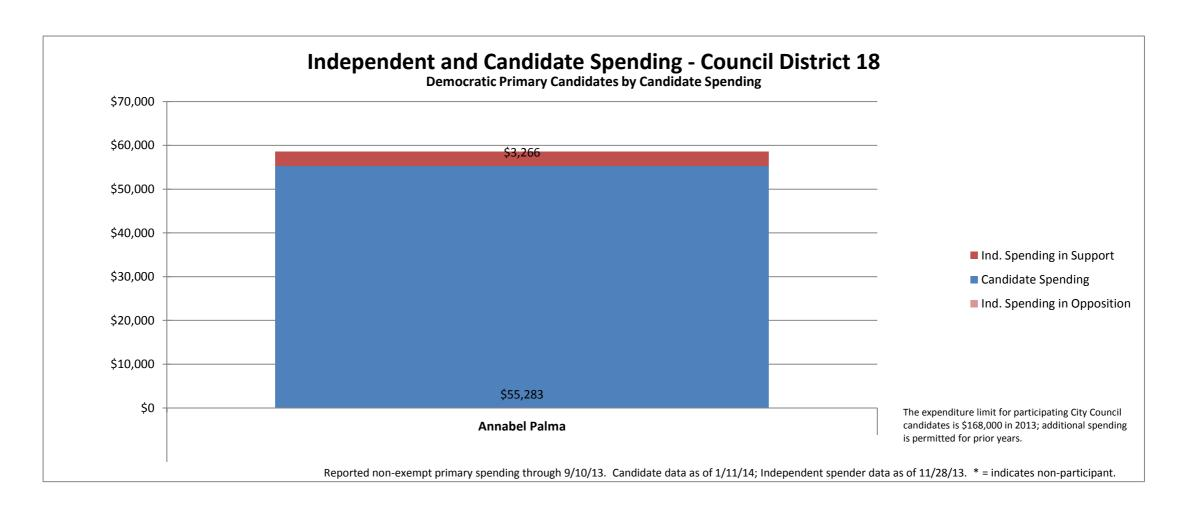
Independent and Ca Top 5 Democratic I Reported non-exempt primary spendir data as o	ending	Independent Spenders						
Council District 15	Candidate	Ind. Spending in	Ind. Spending in		United for the	City Action	Empire State 32BJ	
Council District 15	Spending	Support	Opposition	<u>Jobs4NY</u>	<u>Future</u>	Coalition PAC	SEIU PAC	
Ritchie Torres	\$158,462	\$305,443		267,212	32,401		5,830	
Joel R Rivera	\$105,021	\$22,971	-\$100,655	-100,655		22,971		
Raquel Batista	\$97,175							
Albert Alvarez	\$81,951							
Cynthia Thompkins	\$53,361							
Total Spending	\$495,970	\$328,414	\$100,655	367,867	32,401	22,971	5,830	
% of Candidate Spending		66%	20%	74%	7%	5%	1%	





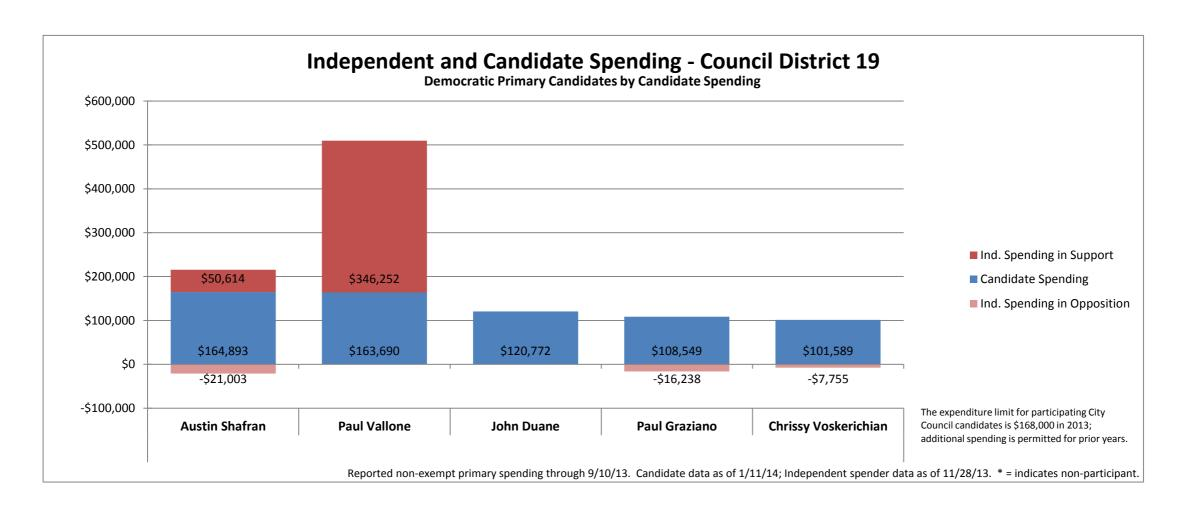
Independent and Candidate Spending - Council District 16 Top 5 Democratic Primary Candidates by Candidate Spending Reported non-exempt primary spending through 9/10/13. Candidate data as of 1/11/14; Independent spender data as of 11/28/13. * = indicates non-participant.				Independent Spenders					
Council District 16	Candidate	Ind. Spending in	Ind. Spending in		Empire State 32BJ	Small Business	United for the		
Council District 16	Spending	Support	Opposition	Jobs4NY	SEIU PAC	<u>Coalition</u>	<u>Future</u>		
Vanessa Gibson	\$178,728	\$204,623		191,084	9,515	2,233	1,791		
Pedro Alvarez	\$148,079		-\$10,585	-10,585					
Carlos Sierra	\$118,053		-\$10,585	-10,585					
Naaimat Muhammed	\$89,033								
Bola Omotosho	\$63,650								
Total Spending	\$597,543	\$204,623	\$21,170	212,254	9,515	2,233	1,791		
% of Candidate Spending		34%	4%	36%	2%	<1%	<1%		





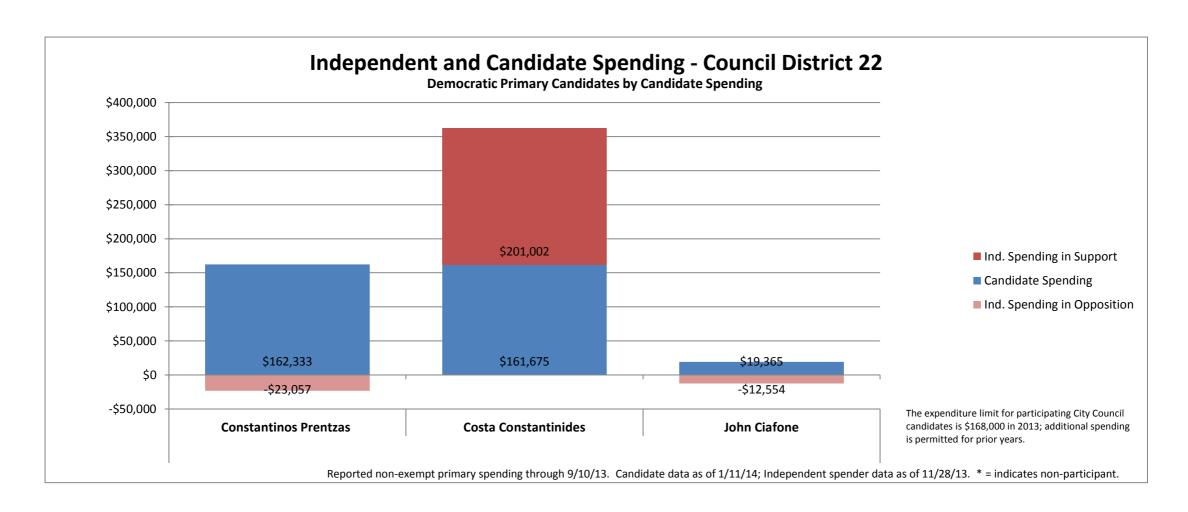
Reported non-exempt primary spend	imary Candidates b	y Candidate Spendidate data as of 1/11/14;	ding	Independent Spenders				
Council District 18	Candidate	Ind. Spending in	Ind. Spending in	Small Business	United for the			
Council District 18	Spending	Support	Opposition	<u>Coalition</u>	<u>Future</u>			
Annabel Palma	\$55,283	\$3,266		2,014	1,252			
Total Spending	\$55,283	\$3,266		2,014	1,252			
% of Candidate Spending		6%		4%	2%			





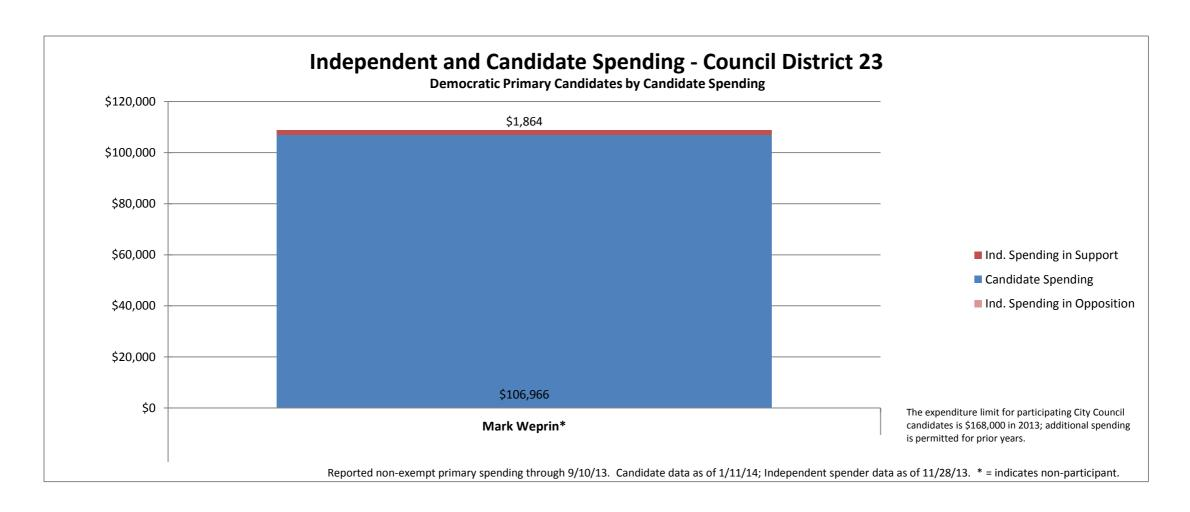
Independent and Candidate Spending - Council District 19 Democratic Primary Candidates by Candidate Spending Reported non-exempt primary spending through 9/10/13. Candidate data as of 1/11/14; Independent spender data as of 11/28/13. * = indicates non-participant.						Independent	Spenders	i	
Council District 10	Candidate	Ind. Spending in	Ind. Spending in		United for the	Small Business		Catholic Citizens	Empire State
Council District 19	Spending	Support	Opposition	Jobs4NY	<u>Future</u>	<u>Coalition</u>	NYCLASS	Comm PAC	32BJ SEIU PAC
Austin Shafran	\$164,893	\$50,614	-\$21,003	-21,003	47,300				3,314
Paul Vallone	\$163,690	\$346,252		324,789		10,105	8,272	3,086	
John Duane	\$120,772								
Paul Graziano	\$108,549		-\$16,238	-16,238					
Chrissy Voskerichian	\$101,589		-\$7,755	-7,755					
Total Spending	\$659,493	\$396,866	\$44,996	369,785	47,300	10,105	8,272	3,086	3,314
% of Candidate Spending		60%	7%	56%	7%	2%	1%	<1%	1%



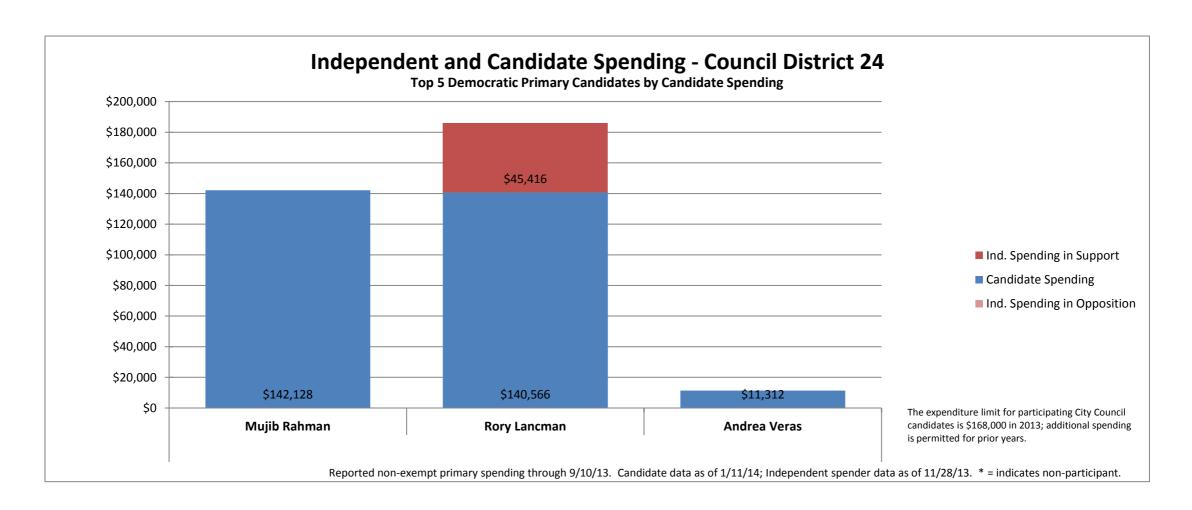


Reported non-exempt primary spendir	nary Candidates b	y Candidate Spendidate Spendidate data as of 1/11/14;	ding		endent Spenders	
Council District 22	Candidate	Ind. Spending in	Ind. Spending in		United for the	
Council District 22	Spending	Support	Opposition	Jobs4NY	<u>Future</u>	
Constantinos Prentzas	\$162,333		-\$23,057	-23,057		
Costa Constantinides	\$161,675	\$201,002		199,961	1,041	
John Ciafone	\$19,365		-\$12,554	-12,554		
Total Spending	\$343,373	\$201,002	\$35,611	235,572	1,041	
% of Candidate Spending		59%	10%	69%	<1%	



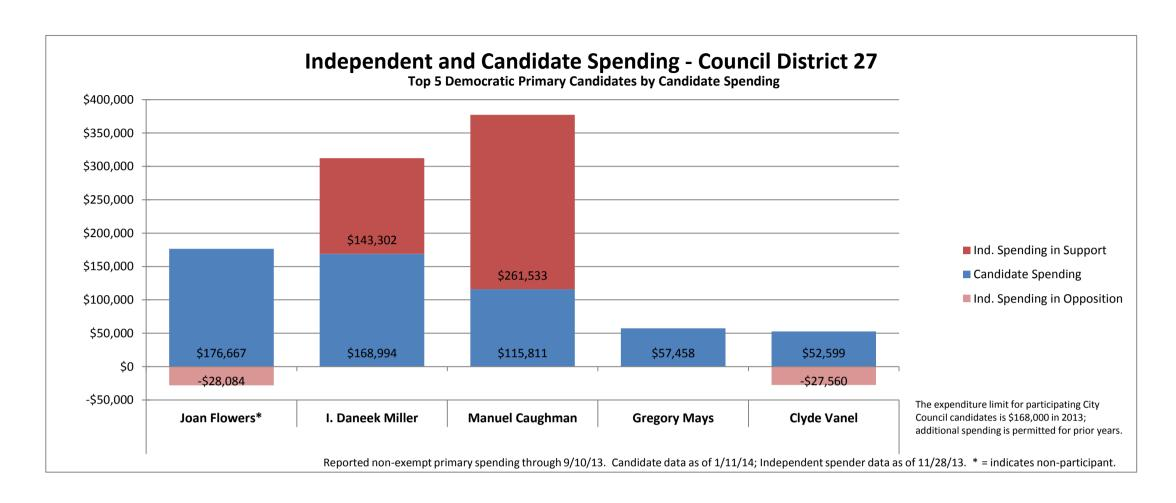


Democratic Pri	Independent and Candidate Spending - Council District 23 Democratic Primary Candidates by Candidate Spending Reported non-exempt primary spending through 9/10/13. Candidate data as of 1/11/14; Independent spender data as of 11/28/13. * = indicates non-participant.				Independent Spenders
Council District 22	Candidate	Ind. Spending in	Ind. Spending in	<u>United for the</u>	
Council District 23	Spending	Support	Opposition	<u>Future</u>	
Mark Weprin*	\$106,966	\$1,864		1,864	
Total Spending	\$106,966	\$1,864		1,864	
% of Candidate Spending		2%		2%	



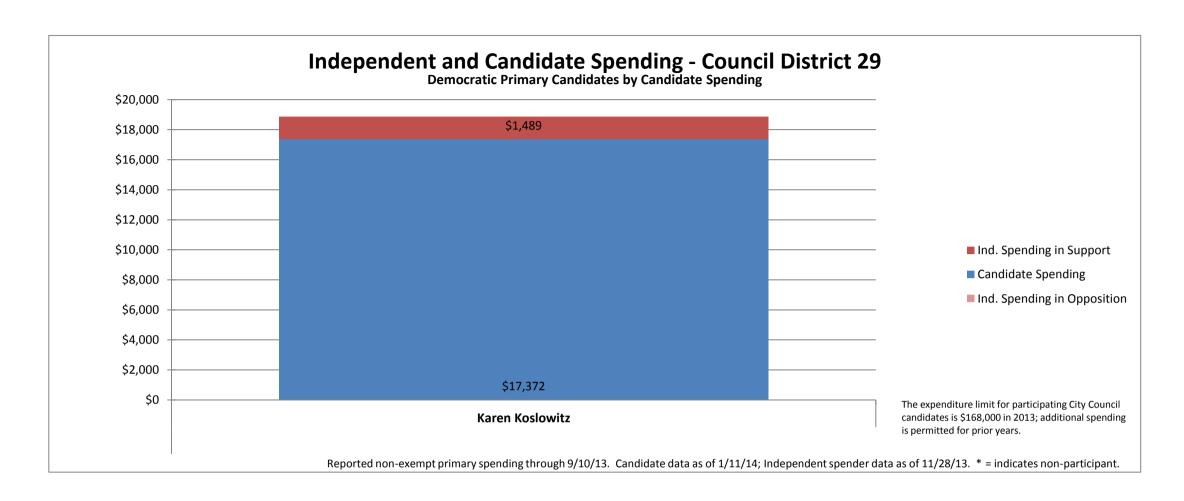
Independent and Control Top 5 Democratic Reported non-exempt primary spendir data as of	Primary Candidate	es by Candidate Sp	ending		Independent Spenders		
Council District 24	Candidate	Ind. Spending in	Ind. Spending in		Small Business	<u>United for the</u>	
Council District 24	Spending	Support	Opposition	Jobs4NY	<u>Coalition</u>	<u>Future</u>	
Mujib Rahman	\$142,128						
Rory Lancman	\$140,566	\$45,416		41,780	2,348	1,288	
Andrea Veras	\$11,312						
Total Spending	\$294,006	\$45,416		41,780	2,348	1,288	
% of Candidate Spending		15%		14%	1%	<1%	



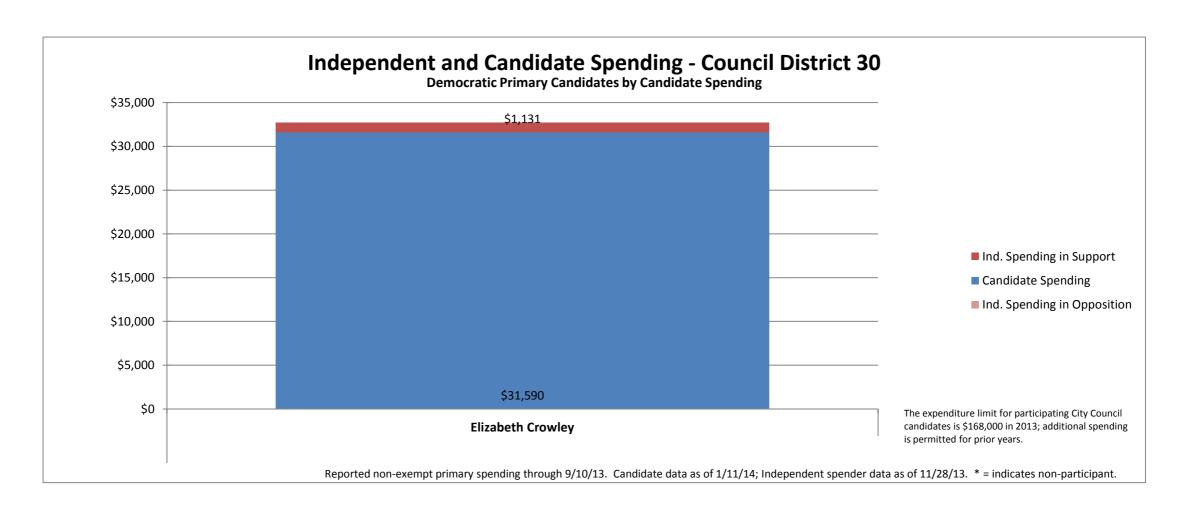


Independent and C Top 5 Democratic Reported non-exempt primary spendi data as	Primary Candidate	es by Candidate Sp didate data as of 1/11/14	ending	Independent Spenders					
Council District 27	Candidate	Ind. Spending in	Ind. Spending in			United for the	Empire State 32BJ		
Council District 27	Spending	Support	Opposition	Jobs4NY	NYC CLC PAC Fund	<u>Future</u>	SEIU PAC		
Joan Flowers*	\$176,667		-\$28,084	-28,084					
I. Daneek Miller	\$168,994	\$143,302			81,514	52,823	8,965		
Manuel Caughman	\$115,811	\$261,533		261,533					
Gregory Mays	\$57,458								
<u>Clyde Vanel</u>	\$52,599		-\$27,560	-27,560					
Total Spending	\$571,529	\$404,835	\$55,644	317,177	81,514	52,823	8,965		
% of Candidate Spending		71%	10%	55%	14%	9%	2%		



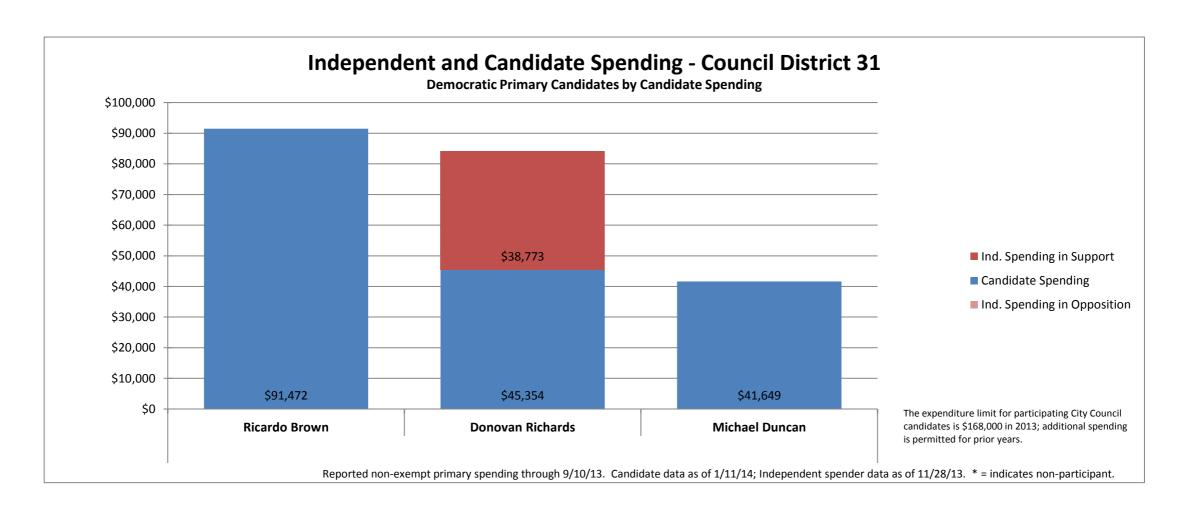


Democratic Pri	Independent and Candidate Spending - Council District 29 Democratic Primary Candidates by Candidate Spending Reported non-exempt primary spending through 9/10/13. Candidate data as of 1/11/14; Independent spender data as of 11/28/13. * = indicates non-participant.				Independent Spenders
Council District 29	Candidate	Ind. Spending in	Ind. Spending in	<u>United for the</u>	
Council District 25	Spending	Support	Opposition	<u>Future</u>	
Karen Koslowitz	\$17,372	\$1,489		1,489	
Total Spending	\$17,372	\$1,489		1,489	
% of Candidate Spending		9%		9%	



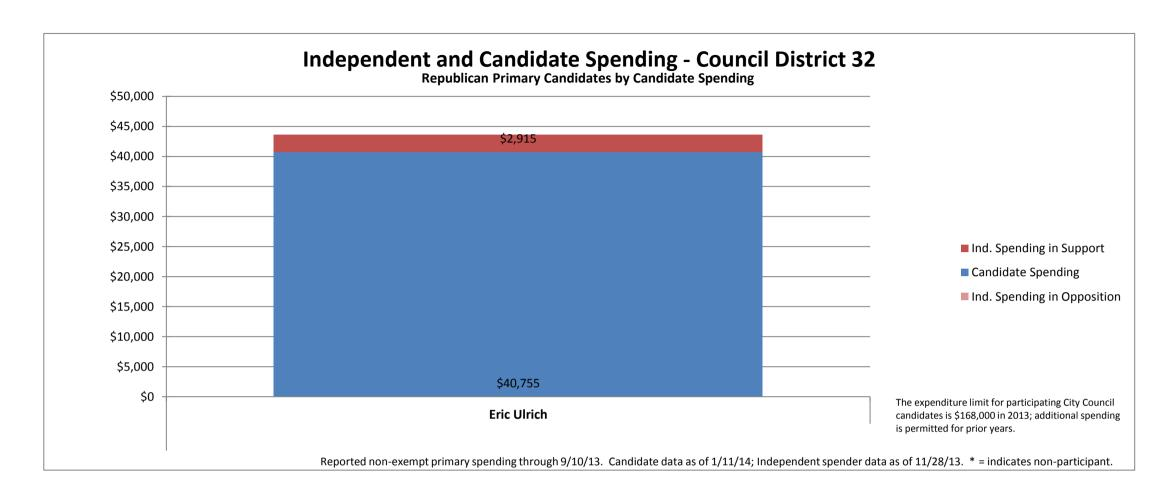
Independent and Candidate Spending - Council District 30 Democratic Primary Candidates by Candidate Spending Reported non-exempt primary spending through 9/10/13. Candidate data as of 1/11/14; Independent spender data as of 11/28/13. * = indicates non-participant.				Independent Spenders					
Council District 20	Candidate	Ind. Spending in	Ind. Spending in	United for the					
Council District 30	Spending	Support	Opposition	<u>Future</u>					
Elizabeth Crowley	\$31,590	\$1,131		1,131					
Total Spending	\$31,590	\$1,131		1,131					
% of Candidate Spending		4%		4%					



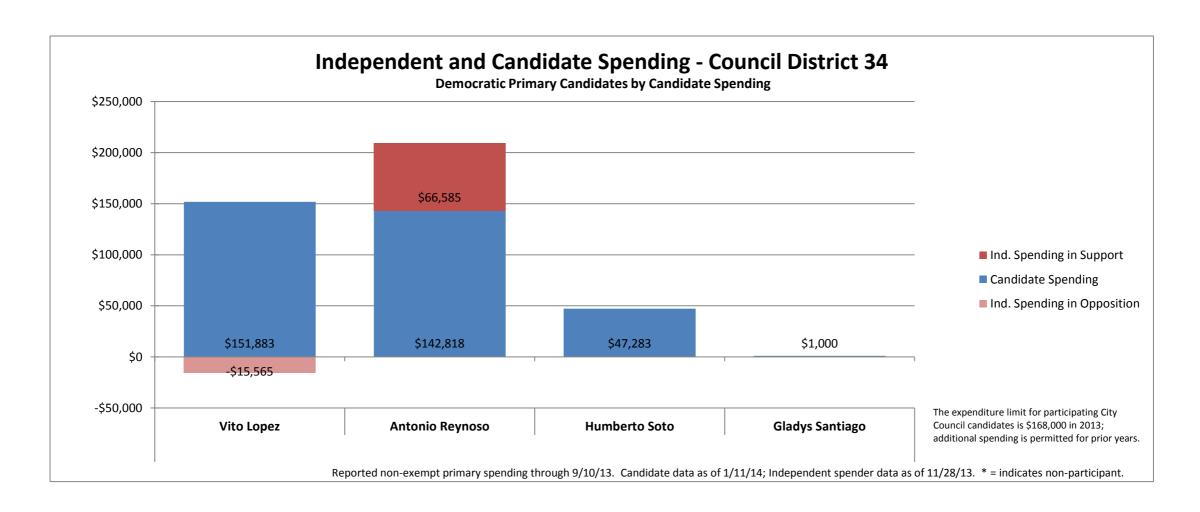


Reported non-exempt primary spendi	mary Candidates b	y Candidate Spendidate data as of 1/11/14;	ding		Independent Spenders United for the			
Council District 21	Candidate	Ind. Spending in	Ind. Spending in		United for the			
Council District 31	Spending	Support	Opposition	Jobs4NY	<u>Future</u>			
Ricardo Brown	\$91,472							
Donovan Richards	\$45,354	\$38,773		37,502	1,271			
Michael Duncan	\$41,649							
Total Spending	\$178,475	\$38,773		37,502	1,271			
% of Candidate Spending		22%		21%	1%			



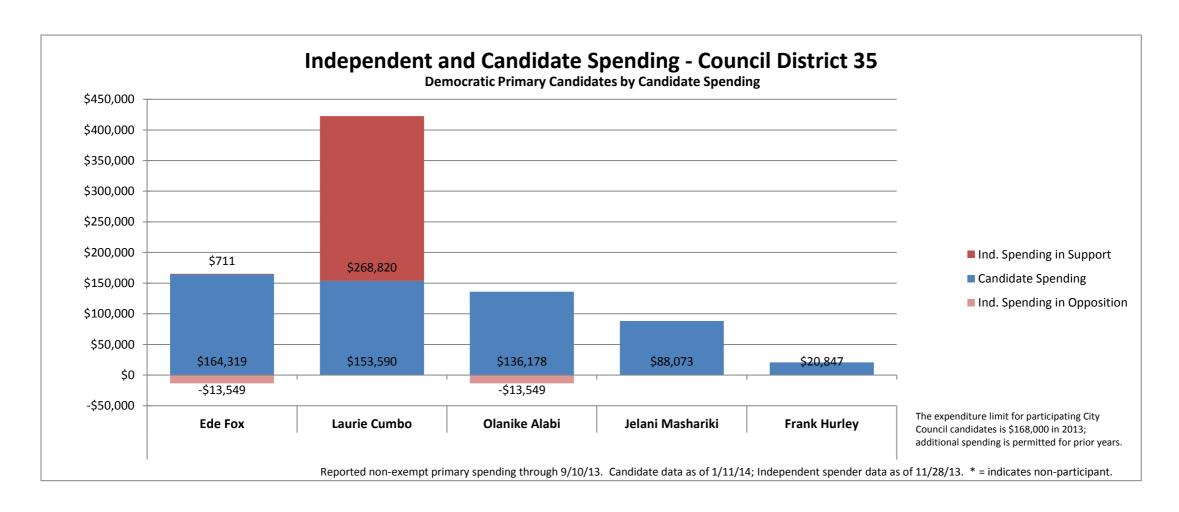


Republican Pri	Independent and Candidate Spending - Council District 32 Republican Primary Candidates by Candidate Spending orted non-exempt primary spending through 9/10/13. Candidate data as of 1/11/14; Independent spender data as of 11/28/13. * = indicates non-participant.				Independent Spenders					
Council District 32	Candidate	Ind. Spending in	Ind. Spending in	Small Business	<u>United for the</u>					
Council District 32	Spending	Support	Opposition	<u>Coalition</u>	<u>Future</u>					
Eric Ulrich	\$40,755	\$2,915		1,497	1,418					
Total Spending	\$40,755	\$2,915		1,497	1,418					
% of Candidate Spending		7%		4%	3%					



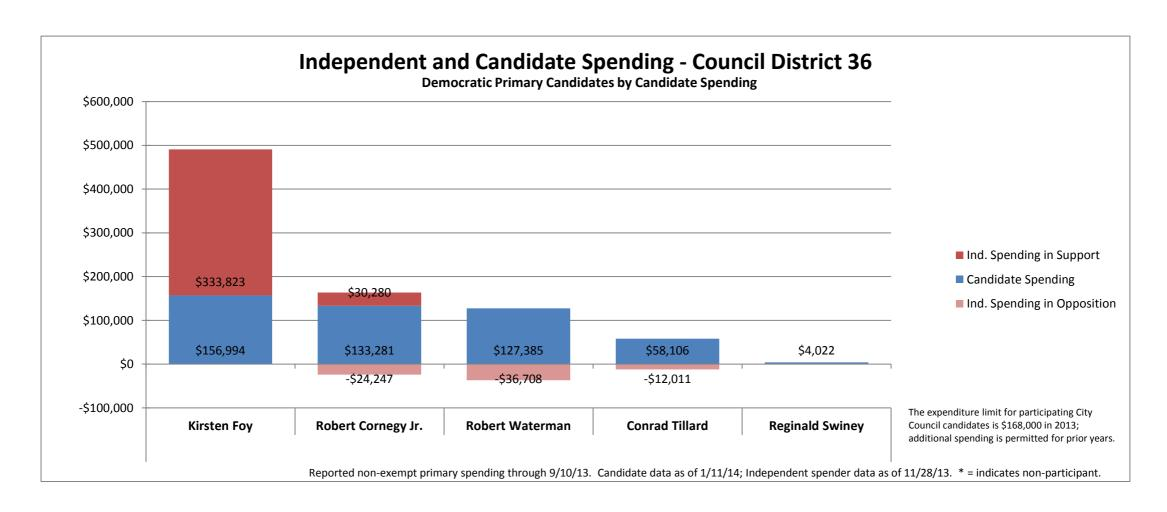
Reported non-exempt primary spend	imary Candidates b	y Candidate Spend didate data as of 1/11/14;	ding					
Council District 24	Candidate	Ind. Spending in	Ind. Spending in	United for the	Make the Road	Empire State 32BJ		
Council District 34	Spending	Support	Opposition	<u>Future</u>	Political Action	SEIU PAC		
Vito Lopez	\$151,883		-\$15,565		-15,565			
Antonio Reynoso	\$142,818	\$66,585		45,870	11,759	8,956		
Humberto Soto	\$47,283							
Gladys Santiago	\$1,000							
Total Spending	\$342,984	\$66,585	\$15,565	45,870	27,324	8,956		
% of Candidate Spending		19%	5%	13%	8%	3%		





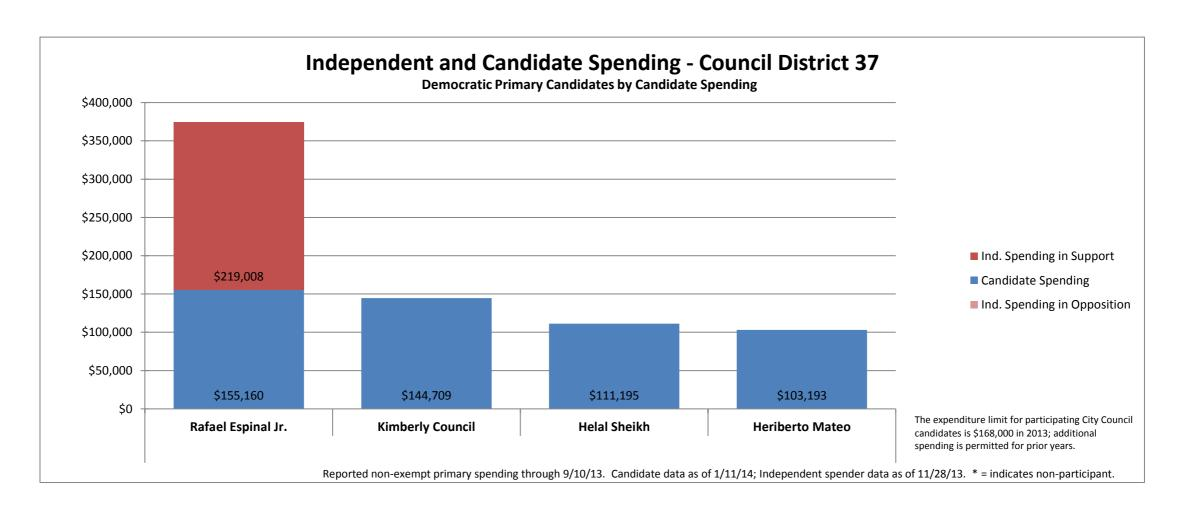
Independent and C Democratic Pri Reported non-exempt primary spend data as	ding		Inde	pendent Spende	ers			
Council District 25	Candidate	Ind. Spending in	Ind. Spending in		United for the	Empire State 32BJ		Catholic Citizens
Council District 35	Spending	Support	Opposition	Jobs4NY	<u>Future</u>	SEIU PAC	NYCLASS	Comm PAC
Ede Fox	\$164,319	\$711	-\$13,549	-13,549				711
<u>Laurie Cumbo</u>	\$153,590	\$268,820		229,616	22,072	9,032	8,100	
Olanike Alabi	\$136,178		-\$13,549	-13,549				
Jelani Mashariki	\$88,073							
Frank Hurley	\$20,847							
Total Spending	\$563,007	\$269,531	\$27,098	256,714	22,072	9,032	8,100	711
% of Candidate Spending		48%	5%	46%	4%	2%	1%	<1%





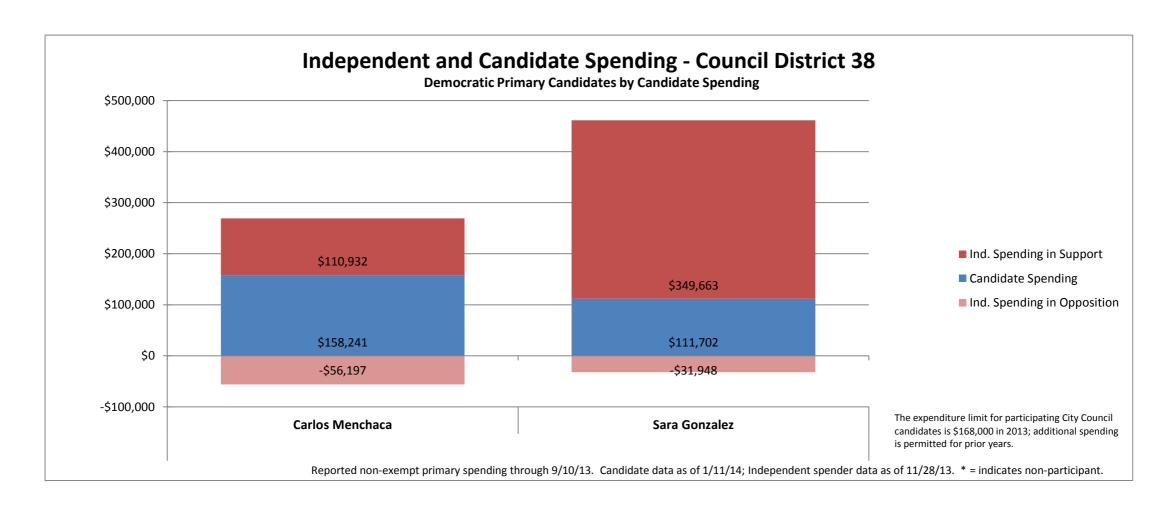
Independent and Candidate Spending - Council District 36 Democratic Primary Candidates by Candidate Spending Reported non-exempt primary spending through 9/10/13. Candidate data as of 1/11/14; Independent spender data as of 11/28/13. * = indicates non-participant.					Independent Spenders						
Council District 26	Candidate	Ind. Spending in	Ind. Spending in		Small Business	United for the	City Action	Empire State	TWU Local 100		
Council District 36	Spending	Support	Opposition	Jobs4NY	<u>Coalition</u>	<u>Future</u>	Coalition PAC	32BJ SEIU PAC	Political Action		
Kirsten Foy	\$156,994	\$333,823		274,852		27,739	22,761	8,471			
Robert Cornegy Jr.	\$133,281	\$30,280	-\$24,247	-24,247	28,551				1,729		
Robert Waterman	\$127,385		-\$36,708	-36,708							
Conrad Tillard	\$58,106		-\$12,011	-12,011							
Reginald Swiney	\$4,022										
Total Spending	\$479,788	\$364,103	\$72,966	347,818	28,551	27,739	22,761	8,471	1,729		
% of Candidate Spending		76%	15%	72%	6%	6%	5%	2%	<1%		





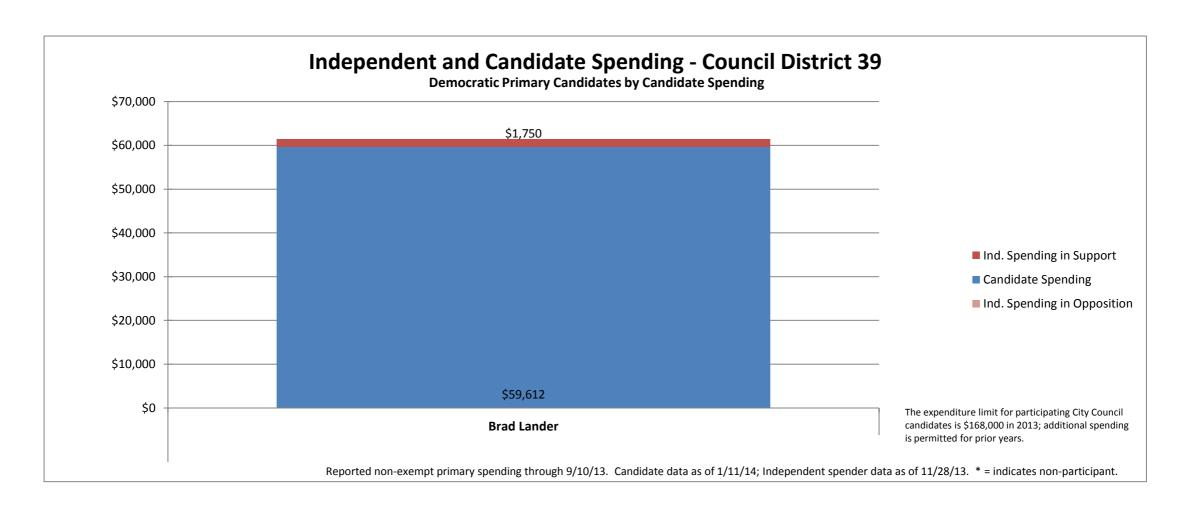
Reported non-exempt primary spend	imary Candidates b	by Candidate Spendidate data as of 1/11/14;	ding		Indep	endent Spenders
Council District 37	Candidate Spending	Ind. Spending in Support	Ind. Spending in Opposition		Small Business Coalition	
Rafael Espinal Jr.	\$155,160	\$219,008	' '	\$217,537	\$1,471	
Kimberly Council	\$144,709					
Helal Sheikh	\$111,195					
Heriberto Mateo	\$103,193					
Total Spending	\$514,257	\$219,008		217,537	1,471	
% of Candidate Spending		43%		42%	<1%	





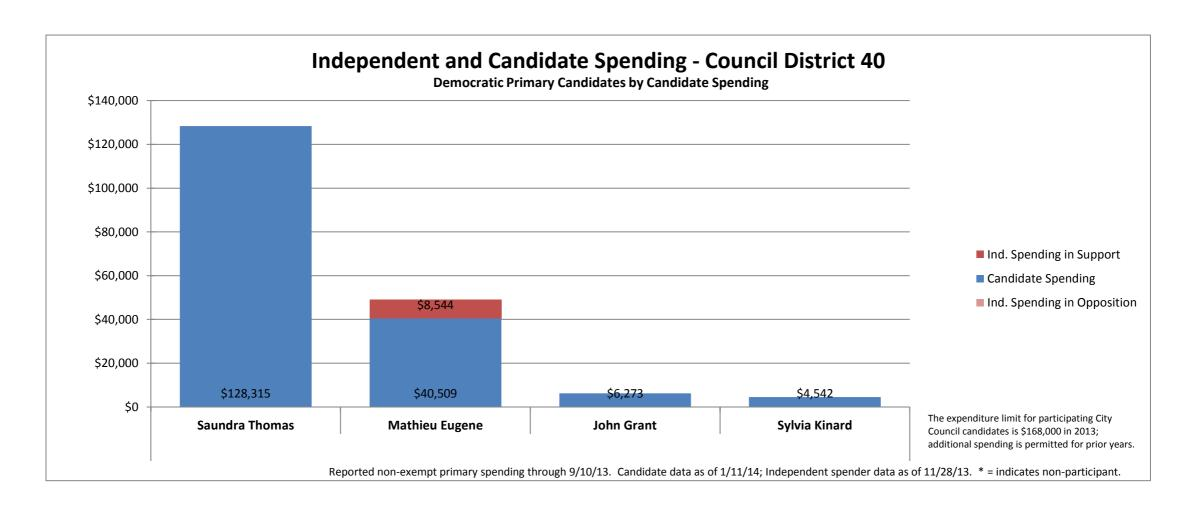
Independent and Candidate Spending - Council District 38 Democratic Primary Candidates by Candidate Spending Reported non-exempt primary spending through 9/10/13. Candidate data as of 1/11/14; Independent spender data as of 11/28/13. * = indicates non-participant.				Independent Spenders					
Council District 20	Candidate	Ind. Spending in	Ind. Spending in		NYC CLC	<u>Progressive</u>	Small Business	City Action	Empire State
Council District 38	Spending	Support	Opposition	Jobs4NY	PAC Fund	Brooklyn PAC	Coalition	Coalition PAC	32BJ SEIU PAC
Carlos Menchaca	\$158,241	\$110,932	-\$56,197	-56,197	91,651	6,264			13,017
Sara Gonzalez	\$111,702	\$349,663	-\$31,948	298,166		-31,948	28,995	22,502	
Total Spending	\$269,943	\$460,595	\$88,145	354,363	91,651	38,212	28,995	22,502	13,017
% of Candidate Spending		171%	33%	131%	34%	14%	11%	8%	5%





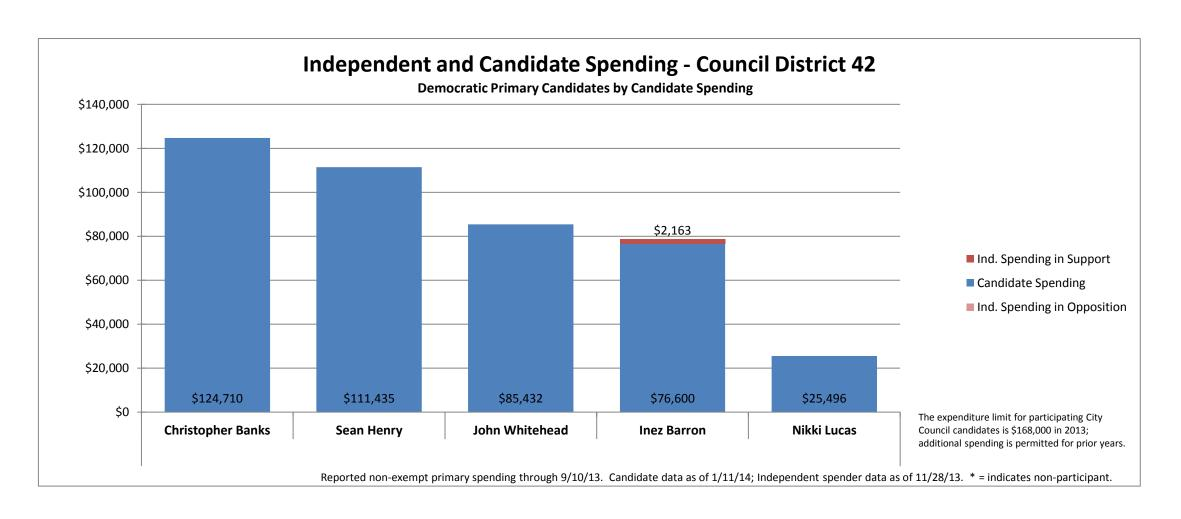
Independent and Candidate Spending - Council District 39 Democratic Primary Candidates by Candidate Spending Reported non-exempt primary spending through 9/10/13. Candidate data as of 1/11/14; Independent spender data as of 11/28/13. * = indicates non-participant.				Independent Spenders				
Council District 20	Candidate	Ind. Spending in	Ind. Spending in	United for the				
Council District 39	Spending	Support	Opposition	<u>Future</u>				
Brad Lander	\$59,612	\$1,750		1,750				
Total Spending	\$59,612	\$1,750		1,750				
% of Candidate Spending		3%		3%				





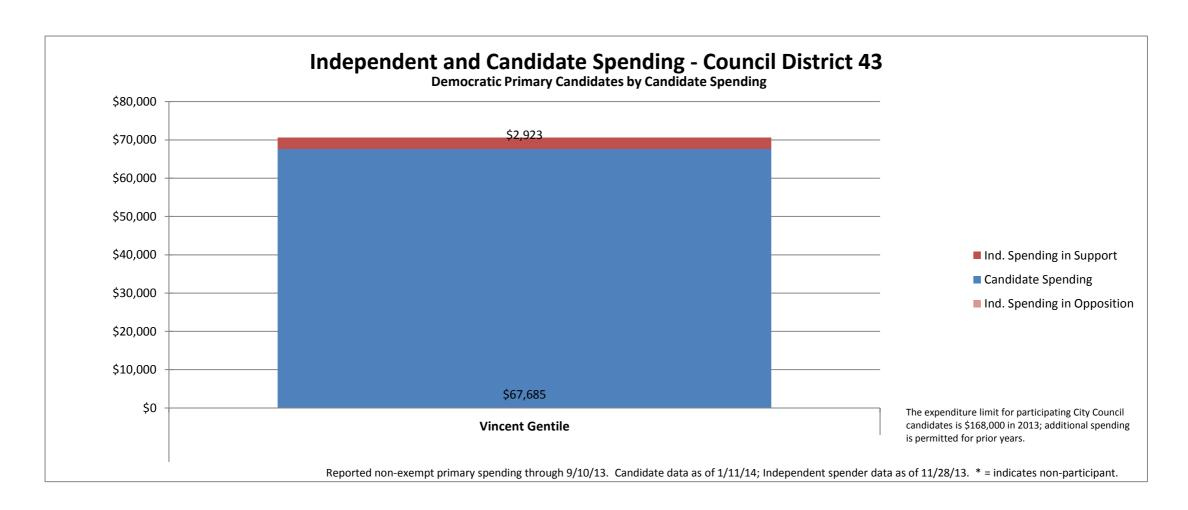
Reported non-exempt primary spend	mary Candidates b	y Candidate Spendidate data as of 1/11/14;	ding	Independent Spenders				
Council District 40	Candidate	Ind. Spending in	Ind. Spending in	Small Business	<u>United for the</u>			
Council District 40	Spending	Support	Opposition	<u>Coalition</u>	<u>Future</u>			
Saundra Thomas	\$128,315							
Mathieu Eugene	\$40,509	\$8,544		\$7,431	\$1,113			
John Grant	\$6,273							
Sylvia Kinard	\$4,542							
Total Spending	\$179,639	\$8,544		7,431	1,113			
% of Candidate Spending		5%		4%	1%			





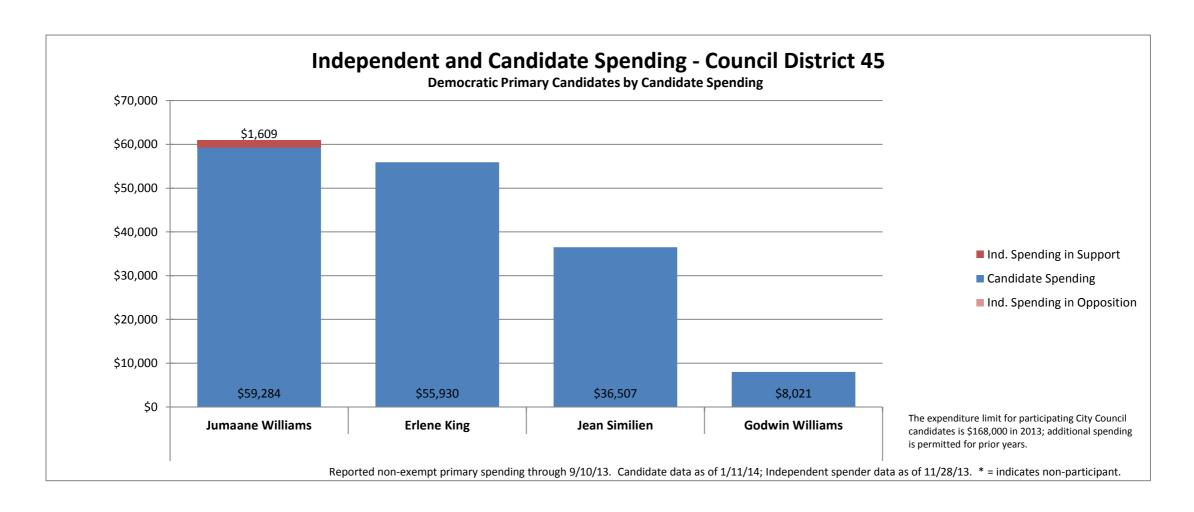
Reported non-exempt primary spending	nary Candidates b	y Candidate Spendidate data as of 1/11/14;	ding	Independent Spenders				
Council District 42	Candidate	Ind. Spending in	Ind. Spending in	TWU Local 100	<u>United for the</u>			
Council District 42	Spending	Support	Opposition	Political Action	<u>Future</u>			
Christopher Banks	\$124,710							
Sean Henry	\$111,435							
John Whitehead	\$85,432							
Inez Barron	\$76,600	\$2,163		1,099	1,064			
Nikki Lucas	\$25,496							
Total Spending	\$423,673	\$2,163		1,099	1,064			
% of Candidate Spending		1%		<1%	<1%			





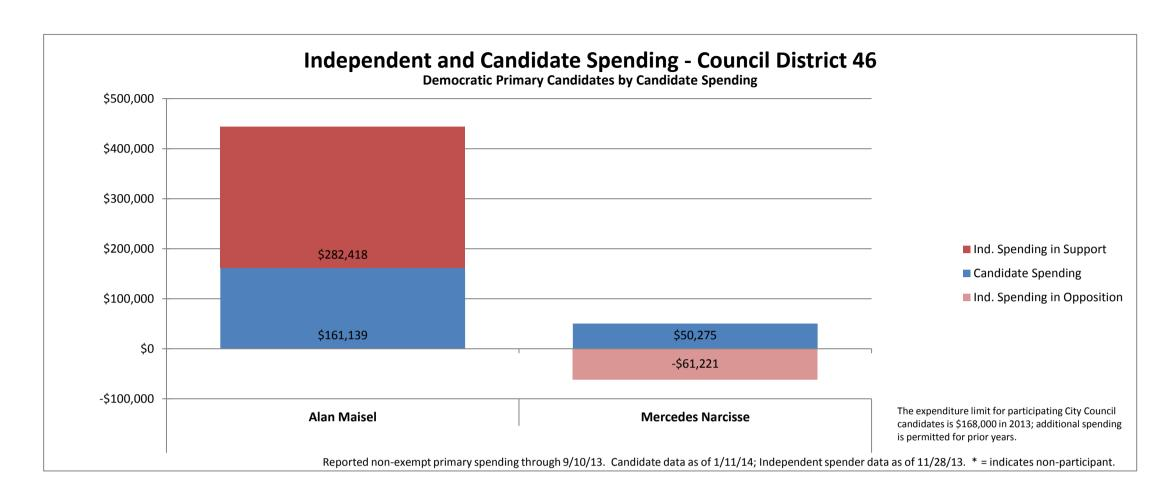
Reported non-exempt primary spend	imary Candidates b	by Candidate Spendidate data as of 1/11/14;	ding	Independent Spenders				
Council District 43	Candidate	Ind. Spending in	Ind. Spending in	Small Business	United for the			
Council District 45	Spending	Support	Opposition	<u>Coalition</u>	<u>Future</u>			
Vincent Gentile	\$67,685	\$2,923		1,497	1,426			
Total Spending	\$67,685	\$2,923		1,497	1,426			
% of Candidate Spending		4%		2%	2%			





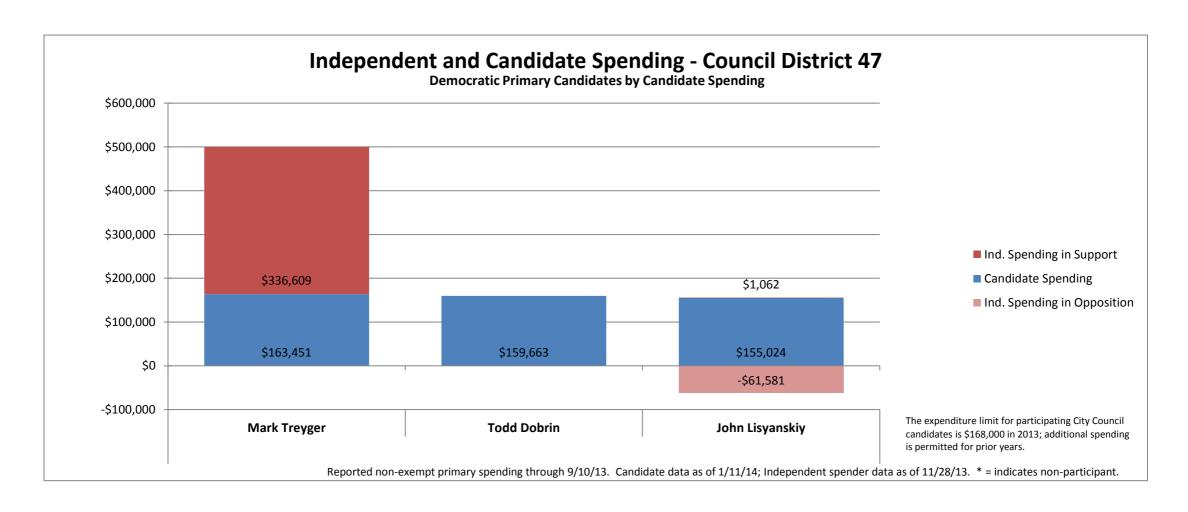
Reported non-exempt primary spend	imary Candidates b	by Candidate Spendidate data as of 1/11/14;	ding		Independent Spenders
Council District 45 Candidate Ind. Spending in		Ind. Spending in	<u>United for the</u>		
Council District 45	Spending	Support	Opposition	<u>Future</u>	
Jumaane Williams	\$59,284	\$1,609		1,609	
Erlene King	\$55,930				
Jean Similien	\$36,507				
Godwin Williams	\$8,021				
Total Spending	\$159,741	\$1,609		1,609	
% of Candidate Spending		1%		1%	





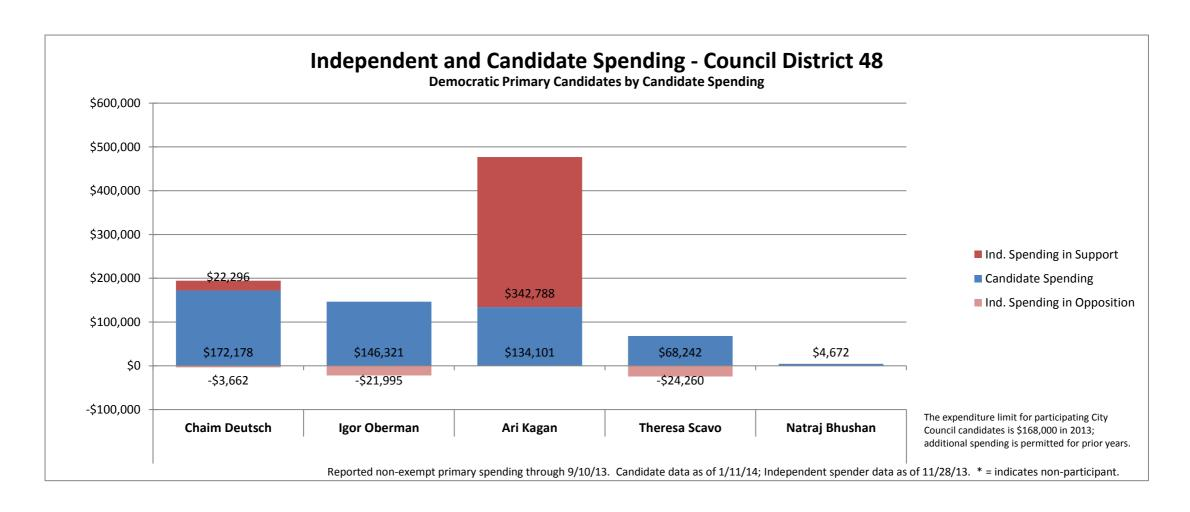
Reported non-exempt primary spendir	mary Candidates b	y Candidate Spendidate data as of 1/11/14	ding		Independent Spenders United for the Small Business			
Council District 46	Candidate	Ind. Spending in	Ind. Spending in		United for the	Small Business		
Council District 46	Spending	Support	Opposition	Jobs4NY	<u>Future</u>	<u>Coalition</u>		
Alan Maisel	\$161,139	\$282,418		237,706	43,254	1,458		
Mercedes Narcisse	\$50,275		-\$61,221	-61,221				
Total Spending	\$211,414	\$282,418	\$61,221	298,927	43,254	1,458		
% of Candidate Spending		134%	29%	141%	20%	1%		





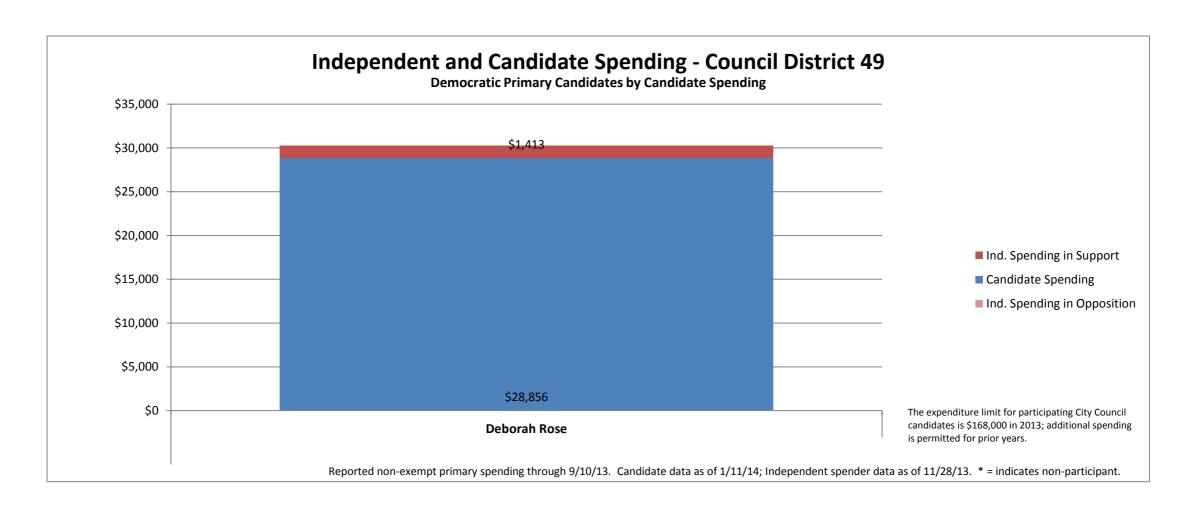
Independent and C Democratic Pri Reported non-exempt primary spendi data as	ding	Independent Spenders						
Council District 47	Candidate	Ind. Spending in	Ind. Spending in		United for the	Small Business		
Council District 47	Spending	Support	Opposition	Jobs4NY	<u>Future</u>	<u>Coalition</u>	Evgeny Freidman	
Mark Treyger	\$163,451	\$336,609		267,600	39,387	29,622		
Todd Dobrin	\$159,663							
John Lisyanskiy	\$155,024	\$1,062	-\$61,581	-43,812		-17,769	1,062	
Total Spending	\$478,138	\$337,671	\$61,581	311,412	39,387	47,391	1,062	
% of Candidate Spending		71%	13%	65%	8%	10%	<1%	



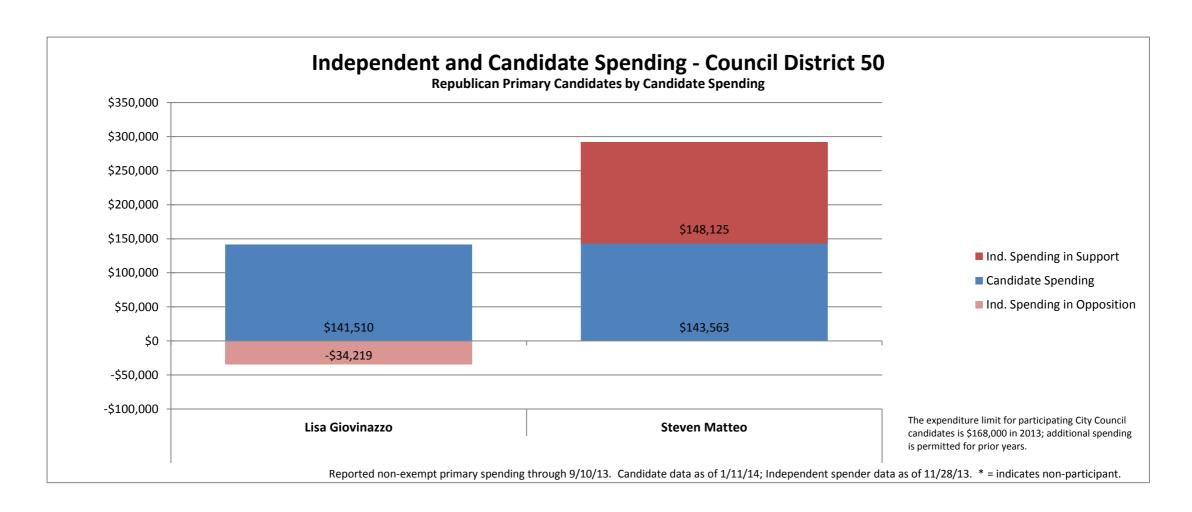


Reported non-exempt primary spend	imary Candidates b	by Candidate Spendidate data as of 1/11/14;	ding	Independent Spenders				
Council District 49	Candidate	Ind. Spending in	Ind. Spending in		Small Business	City Action	United for the	
Council District 48	Spending	Support	Opposition	Jobs4NY	<u>Coalition</u>	Coalition PAC	<u>Future</u>	
Chaim Deutsch	\$172,178	\$22,296	-\$3,662	-3,662		22,296		
Igor Oberman	\$146,321		-\$21,995	-21,995				
<u>Ari Kagan</u>	\$134,101	\$342,788		284,015	38,696		20,077	
Theresa Scavo	\$68,242		-\$24,260	-24,260				
Natraj Bhushan	\$4,672							
Total Spending	\$525,514	\$365,084	\$49,917	333,932	38,696	22,296	20,077	
% of Candidate Spending		69%	9%	64%	7%	4%	4%	

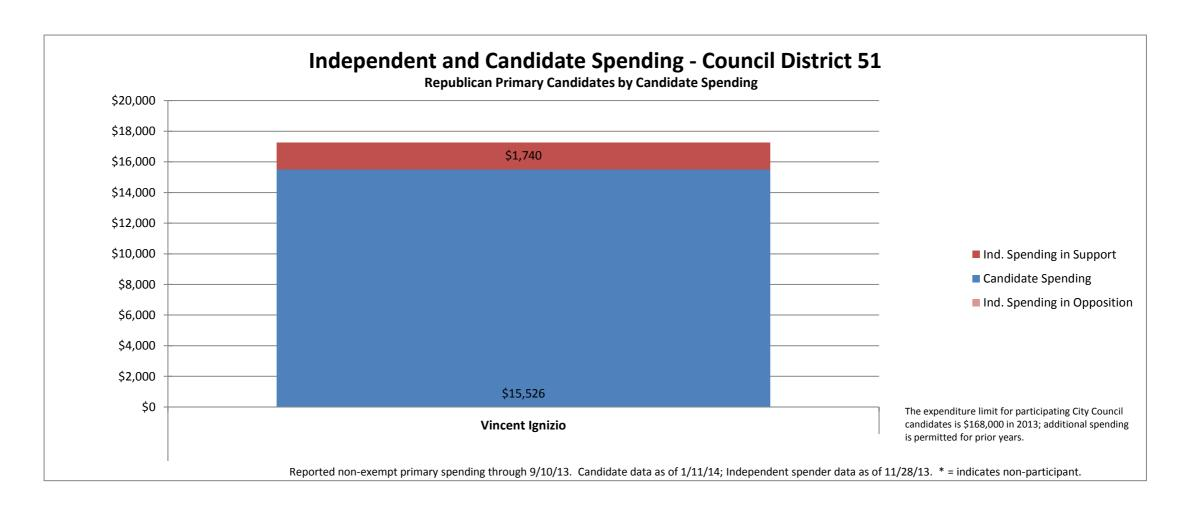




Reported non-exempt primary spend	imary Candidates b	y Candidate Spend didate data as of 1/11/14;	ding	Independent Spenders				
Council District 49	Candidate	Ind. Spending in	Ind. Spending in	United for the				
Council District 49	Spending	Support	Opposition	<u>Future</u>				
Deborah Rose	\$28,856	\$1,413		1,413				
Total Spending	\$28,856	\$1,413		1,413				
% of Candidate Spending		5%		5%				



Reported non-exempt primary spendi	mary Candidates b	y Candidate Spendidate data as of 1/11/14;	ding		Independent Spenders				
Council District 50	Candidate	Ind. Spending in	Ind. Spending in		Small Business	United for the			
	Spending	Support	Opposition		<u>Coalition</u>	<u>Future</u>			
<u>Lisa Giovinazzo</u>	\$141,510		-\$34,219	-34,219					
Steven Matteo	\$143,563	\$148,125		137,654	8,784	1,687			
Total Spending	\$285,073	\$148,125	\$34,219	171,873	8,784	1,687			
% of Candidate Spending		52%	12%	60%	3%	1%			



Independent and Candidate Spending - Council District 51 Republican Primary Candidates by Candidate Spending Reported non-exempt primary spending through 9/10/13. Candidate data as of 1/11/14; Independent spender data as of 11/28/13. * = indicates non-participant.					Independent Spenders
Council District 51	Candidate	Ind. Spending in	Ind. Spending in	United for the	
	Spending	Support	Opposition	<u>Future</u>	
Vincent Ignizio	\$15,526	\$1,740		1,740	
Total Spending	\$15,526	\$1,740		1,740	
% of Candidate Spending		11%		11%	